


3.5(H)mm, 2.0mm-travel Type SSSS2 Series

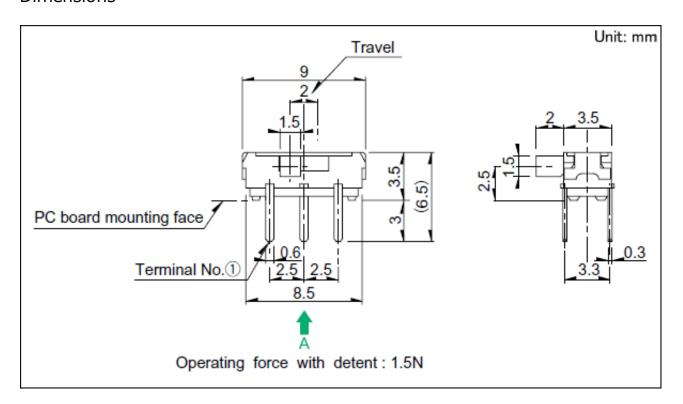
Part number			SSSS213100
Travel			2mm
Actuator directions			Horizontal
Actuator length		2mm	
Poles			1
Positions			2
Operating force			Refer to the dimensions.
Changeover timing			Non shorting
Soldering			Manual, Dip
Operating tempera	ature range		-40°C to +85°C
Rating (max.)/(min.) (Resistive load)		0.3A 6V DC/50μA 3V DC	
Electrical performance	Contact resistance (Initial performance/After lifetime)		70m Ω max./130m Ω max.
	Insulation resistance		100MΩ min. 500V DC
	Voltage proof		500V AC for 1 minute
Mechanical performance	Terminal strength		3N for 1 minute
	Actuator strength	Operating direction	20N
		Pulling direction	10N
Durability	Operating life without load		10,000 cycles 100m Ω max.
	Operating life with load (at max. rated load)		10,000 cycles 130m Ω max.
Environmental performance	Cold		-20℃ 500h

Dry heat Damp heat		85℃ 500h
		60℃, 90 to 95%RH 500h
Minimum order unit (pcs.)	Japan	100
	Export	10,000

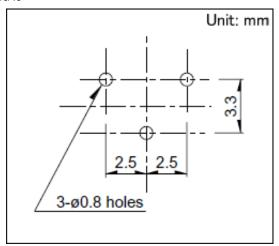
Photo



Dimensions

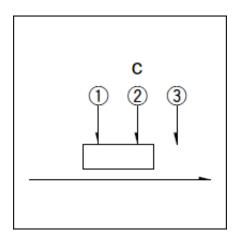


Mounting Hole Dimensions



Viewed from direction A in the dimensions.

Circuit Diagram



Packing Specifications

Bulk

Number of packages (pcs.)	1 case / Japan	2,000
(1-0-7)	1 case / export packing	10,000
Export package measurements (mm)		400×270×290

Soldering Conditions

Reference for Dip Soldering

Items	Preheating temperature	100℃
	Preheating time	60s max.
Dip soldering	Soldering temperature	260±5℃
	Duration of immersion	3±1s

Reference for Hand Soldering

Soldering temperature	350±10℃
Soldering time	4s max.

Notes are common to this series/models.

- 1. This site catalog shows only outline specifications. When using the products, please obtain formal specifications for supply.
- 2. Please place purchase orders per minimum order unit (integer).
- 3. Products other than those listed in the above chart are also available. Please contact us for details.

单击下面可查看定价,库存,交付和生命周期等信息

>>ALPS Electric(阿尔卑斯)