
Axial TransGuard® and StaticGuard



AVX Axial Multilayer Ceramic Transient Voltage Suppressors



GENERAL DESCRIPTION

Axial TransGuard® multilayer varistors are zinc oxide (ZnO) based ceramic semiconductor devices with non-linear voltage-current characteristics (bi-directional) similar to back-to-back zener diodes. They have the added advantage of greater current and energy handling capabilities as well as EMI/RFI attenuation.

Axial StaticGuard is low capacitance version of the TransGuard and are designed for general ESD protection of CMOS, Bi-Polar, and SiGe based systems.

AVX Axial varistors are designed for applications where leaded component is prefered and for durability in harsh environment.

GENERAL CHARACTERISTICS

• Operating Temperatures: -55°C to +125°C

• Working Voltage: 3.3 - 60Vdc

Case Size: AxialEnergy: 0.1 - 2.0JPeak Current: 30 - 300A


FEATURES

- Axial leaded, epoxy encapsulated
- Fast Response
- EMI/RFI filtering in the off-state
- Multiple strikes capability

APPLICATIONS

- White Goods
- Industrial Equipment
- Sensors
- Relays
- DC Motors
- and more

HOW TO ORDER - AXIAL TRANSGUARD®



000 - 001	ı a	ckagiiig	(1 03/110	JCI.
	STYLE	D	R	T
	VA1000	1,000	3,000	7,500
121 = 120V	VA2000	1,000	2,500	5,000

HOW TO ORDER - AXIAL STATICGUARD

48 = 48 Vdc

60 = 60 Vdc



Axial TransGuard® and StaticGuard



AVX Axial Multilayer Ceramic Transient Voltage Suppressors

AXIAL TRANSGUARD®

AVX PN	V _w (DC)	V _w (AC)	V _B	V c	I _{vc}	I _L	E _T	I _P	Сар	Freq	Case
VA100003A100	3.3	2.3	5.0±20%	12	1	100	0.1	40	1500	K	1000
VA100003D100	3.3	2.3	5.0±20%	12	1	100	0.4	150	4700	K	1000
VA100005A150	5.6	4.0	8.5±20%	18	1	35	0.1	40	1000	K	1000
VA100005D150	5.6	4.0	8.5±20%	18	1	35	0.4	150	2800	K	1000
VA100014A300	14.0	10.0	18.5±12%	32	1	15	0.1	40	325	K	1000
VA100014D300	14.0	10.0	18.5±12%	32	1	15	0.4	150	1100	K	1000
VA100018A400	18.0	13.0	25.5±10%	42	1	10	0.1	40	350	K	1000
VA100018D400	18.0	13.0	25.5±10%	42	1	10	0.4	150	900	K	1000
VA100026D580	26.0	18.0	34.5±10%	60	1	10	0.4	120	650	K	1000
VA100030D650	30.0	21.0	41.0±10%	67	1	10	0.4	120	550	K	1000
VA100048D101	48.0	34.0	62.0±10%	100	1	10	0.4	100	200	K	1000
VA200060K121	60.0	42.0	76.0±10%	120	1	10	2.0	300	400	K	2000

AXIAL STATICGUARD

AVX PN	V _w (DC)	V _w (AC)	V _B	V _c	I _{vc}	ΙL	E _T	I _P	Сар	Freq	Case
VA10LC18A500	≤18.0	≤14.0	25-40	50	1	10	0.1	30	200	K	1000

V_w(DC) DC Working Voltage (V)

V_w(AC) AC Working Voltage (V)

 $V_{_{\rm B}}$ Typical Breakdown Voltage (V @ 1mA $_{_{\rm DC}}$) $V_{_{\rm B}}$ Tol V $_{_{\rm B}}$ Tolerance is \pm from Typical Value

V_c Clamping Voltage (V @ I_{vc})

 I_{vc} Test Current for V_c (A, 8x20µS)

I_L Maximum Leakage Current at the

Working Voltage (µA)

E_τ Transient Energy Rating (J, 10x1000μS)

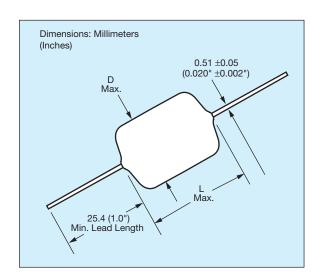
Peak Current Rating (A, 8x20µS)

Cap Typical Capacitance (pF) @ frequency specified

and 0.5 $\ensuremath{V_{\text{RMS}}}$

Freq Frequency at which capacitance is measured

(K = 1kHz, M = 1MHz)



DIMENSIONS: mm (inches)

AVX Style		VA1000	VA2000
(L) Max Length	mm	4.32	4.83
	(in.)	(0.170)	(0.190)
(D) Max Diameter	mm	2.54	3.56
	(in.)	(0.100)	(0.140)

Lead Finish: Copper Clad Steel, Solder Coated

单击下面可查看定价,库存,交付和生命周期等信息

>>AVX