

DATASHEET

Technical Data Sheet 5mm Infrared LED, T-1 3/4 SIR323-5



Features

- High reliability
- High radiant intensity
- Peak wavelength λ p=875nm
- 2.54mm Lead spacing
- Low forward voltage
- Pb free
- This product itself will remain within RoHS compliant version.
- Compliance with EU REACH
- Compliance Halogen Free(Br < 900ppm, Cl < 900ppm, Br+Cl < 1500ppm)

Descriptions

- EVERLIGHT'S Infrared Emitting Diode(SIR323-5) is a high intensity diode, molded in a water clear plastic package.
- The device is spectrally matched with phototransistor, photodiode and infrared receiver module.

Applications

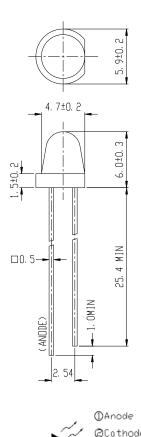
- Free air transmission system
- Infrared remote control units with high power requirement
- Smoke detector
- Infrared applied system



Device Selection Guide

LED Part No.	Chip	Long Color		
LED Part No.	Material	Lens Color		
SIR323-5	GaAlAs	Blue		

Package Dimensions



Notes: 1. All dimensions are in millimeters

2. Tolerances unless dimensions ±0.25mm

Absolute Maximum Ratings (Ta=25°C)

Parameter	Symbol	Rating	Units
Continuous Forward Current	I_{F}	100	mA
Peak Forward Current	I_{FP}	1.0	A
Reverse Voltage	V_R	5	V
Operating Temperature	Topr	-40 ~ +85	$^{\circ}\mathbb{C}$
Storage Temperature	T_{stg}	-40 ~ +100	$^{\circ}\!\mathbb{C}$
Soldering Temperature	T_{sol}	260	$^{\circ}\!\mathbb{C}$
Power Dissipation at(or below)	P_d	150	mW
25°C Free Air Temperature			

Notes: *1: I_{FP} Conditions--Pulse Width $\leq 100 \mu$ s and Duty $\leq 1\%$.

Electro-Optical Characteristics (Ta=25°C)

Parameter	Symbol	Condition	Min.	Typ.	Max.	Units
		$I_F=20\text{mA}$	4.0	7.8	-	
Radiant Intensity	Ie	$I_F \!\!=\!\! 100mA$ Pulse Width $\leq 100~\mu$ s ,Duty $\leq 1\%$		40		mW/sr
Peak Wavelength	λр	$I_F=20\text{mA}$		875	-	nm
Spectral Bandwidth	Δλ	I _F =20mA		45		nm
		I _F =20mA		1.3	1.65	
Forward Voltage	V_{F}	$I_F \!\!=\!\! 100 mA$ Pulse Width $\leq 100~\mu$ s ,Duty $\leq 1\%$		1.4	1.8	V
Reverse Current	I_R	V _R =5V		-	10	μ A
View Angle	2 \theta 1/2	$I_F=20\text{mA}$		35		deg

Note:

^{*2:}Soldering time ≤ 5 seconds.

^{*}Measurement Uncertainty of Forward Voltage: ±0.1V

^{*}Measurement Uncertainty of Luminous Intensity: ±10%

^{*}Measurement Uncertainty of Dominant Wavelength ±1.0nm



Typical Electro-Optical Characteristics Curves

Fig.1 Forward Current vs.

Ambient Temperature

140 120 100 Forward Current (mA) 80 60 40 20 0 -40 -20 0 20 40 60 80 100 Ambient Temperature (°C)

Fig.2 Spectral Distribution

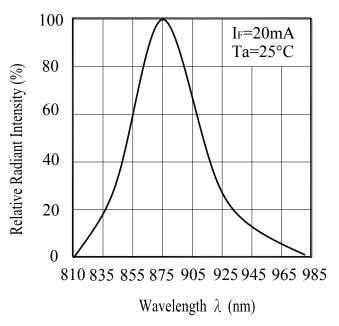


Fig.3Relative Intensity vs.
Forward Current

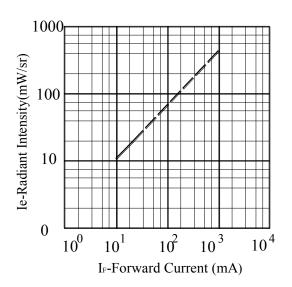
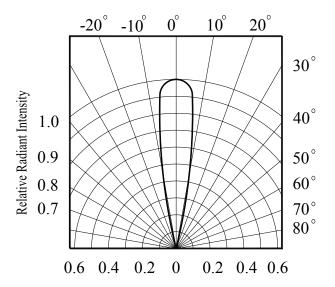


Fig.4 Relative Radiant Intensity vs.

Angular Displacement

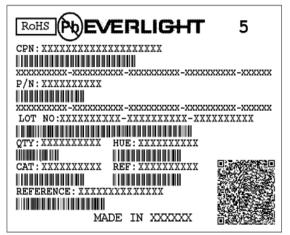


Packing Quantity Specification

 $1.200\sim500$ PCS/1Bag , 5Bags/1Box

2.10Boxes/1Carton

Label Form Specification



CPN: Customer's Production Number

P/N : Production Number QTY: Packing Quantity

CAT: Ranks

HUE: Peak Wavelength

REF: Reference

LOT No: Lot Number



DISCLAIMER

- 1. EVERLIGHT reserves the right(s) on the adjustment of product material mix for the specification.
- 2. The product meets EVERLIGHT published specification for a period of twelve (12) months from date of shipment.
- 3. The graphs shown in this datasheet are representing typical data only and do not show guaranteed values.
- 4. When using this product, please observe the absolute maximum ratings and the instructions for using outlined in these specification sheets. EVERLIGHT assumes no responsibility for any damage resulting from the use of the product which does not comply with the absolute maximum ratings and the instructions included in these specification sheets.
- 5. These specification sheets include materials protected under copyright of EVERLIGHT. Reproduction in any form is prohibited without obtaining EVERLIGHT's prior consent.
- 6. This product is not intended to be used for military, aircraft, automotive, medical, life sustaining or life saving applications or any other application which can result in human injury or death. Please contact authorized Everlight sales agent for special application request.

单击下面可查看定价,库存,交付和生命周期等信息

>>Everlight(亿光)