

# **DATASHEET**

# Technical Data Sheet 5mm Infrared LED , T-1 3/4 IR533C



#### **Feature**

- High reliability
- High radiant intensity
- Peak wavelength  $\lambda$  p=940nm
- 2.54mm Lead spacing
- Low forward voltage
- Pb Free
- Compliance with EU REACH
- Compliance Halogen Free(Br < 900ppm, Cl < 900ppm, Br+Cl < 1500ppm)

### **Descriptions**

- EVERLIGHT's Infrared Emitting Diode (IR533C) is a high intensity diode, molded in a blue plastic package.
- The device is spectrally matched with phototransistor, photodiode and infrared receiver module.



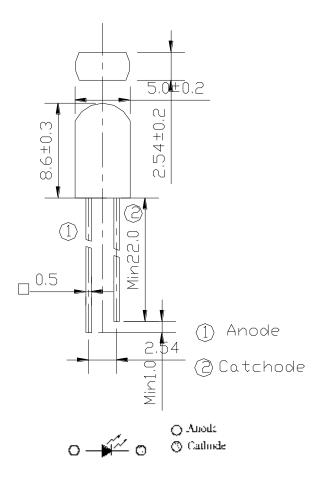
### **Applications**

- Free air transmission system
- Infrared remote control units with high power requirement
- Smoke detector
- Infrared applied system

#### **Device Selection Guide**

LED Part No.	Chip Material	Lens Color	
IR533C	GaAlAs	Water Clear	

### **Package Dimensions**



Notes: 1. All dimensions are in millimeters

2. Tolerances unless dimensions ±0.25mm



# Absolute Maximum Ratings (Ta=25°C)

Parameter	Symbol	Rating	Units
Continuous Forward Current	$I_{\mathrm{F}}$	100	mA
Peak Forward Current	$I_{\mathrm{FP}}$	1.0	A
Reverse Voltage	$V_R$	5	V
Operating Temperature	Topr	-40 ~ +85	$^{\circ}\!\mathbb{C}$
Storage Temperature	$T_{stg}$	-40 ~ +100	$^{\circ}\!\mathbb{C}$
Soldering Temperature	$T_{sol}$	260	$^{\circ}\!\mathbb{C}$
Power Dissipation at(or below)	$P_d$	150	mW
25°C Free Air Temperature			

**Notes:** \*1: $I_{FP}$  Conditions--Pulse Width  $\leq$  100  $\mu$  s and Duty  $\leq$  1%.

# Electro-Optical Characteristics (Ta=25°C)

Parameter	Symbol	Condition	Min.	Typ.	Max.	Units
		$I_F=20\text{mA}$	4.0	7.8		
Radiant Intensity	Ie	$I_F$ =100mA Pulse Width $\leq$ 100 $\mu$ s ,Duty $\leq$ 1%		35		mW/sr
		$I_F=1 A$ Pulse Width $\leq 100 \mu$ s ,Duty $\leq 1\%$ .		350		
Peak Wavelength	λр	$I_F=20\text{mA}$		940		nm
Spectral Bandwidth	Δλ	I <sub>F</sub> =20mA		45		nm
Build Wilder		I <sub>F</sub> =20mA		1.2	1.5	
Forward Voltage	$V_{\mathrm{F}}$	$I_F = 100 mA$ Pulse Width $\leq 100 \mu\text{s}$ , Duty $\leq 1\%$		1.4	1.85	V
		$I_F=1A$ Pulse Width $\leq 100 \mu$ s ,Duty $\leq 1\%$ .		2.6	4.0	
Reverse Current	$I_R$	$V_R=5V$			10	$\mu$ A
View Angle	2 \theta 1/2	I <sub>F</sub> =20mA		25		deg

<sup>\*2:</sup>Soldering time ≤ 5 seconds.



#### Rank

Condition: I<sub>F</sub>=20mA

Unit: mW/sr

Bin Number	K	L	M	N	P
Min	4.0	5.6	7.8	11.0	15.0
Max	6.4	8.9	12.5	17.6	24.0

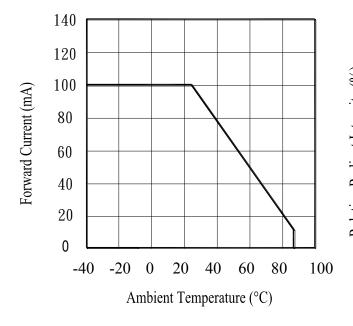
#### Note:

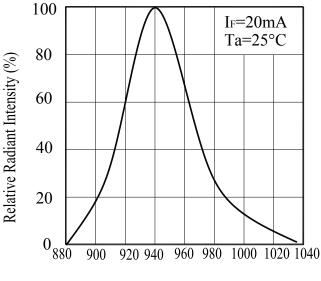
# **Typical Electro-Optical Characteristics Curves**

Fig.1 Forward Current vs.

Ambient Temperature

Fig.2 Spectral Distribution





Wavelength  $\lambda$  (nm)

<sup>\*</sup>Measurement Uncertainty of Forward Voltage: ±0.1V

<sup>\*</sup>Measurement Uncertainty of Luminous Intensity: ±10%

<sup>\*</sup>Measurement Uncertainty of Dominant Wavelength ±1.0nm

Fig.3 Peak Emission Wavelength Ambient Temperature

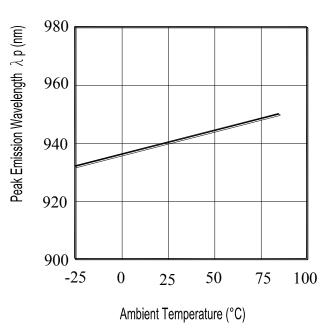
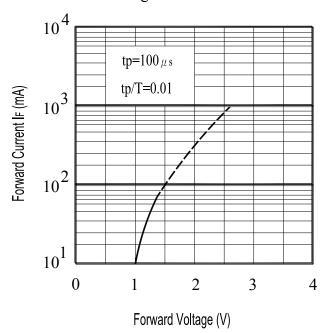


Fig.4 Forward Current vs. Forward Voltage



## **Typical Electro-Optical Characteristics Curves**

Fig.5 Relative Intensity vs.

Forward Current

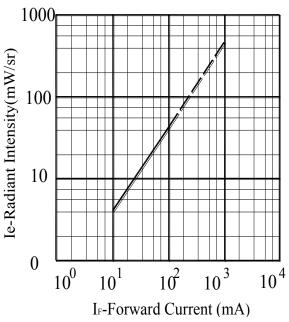


Fig.7 Relative Intensity vs.
Ambient Temperature(°C)

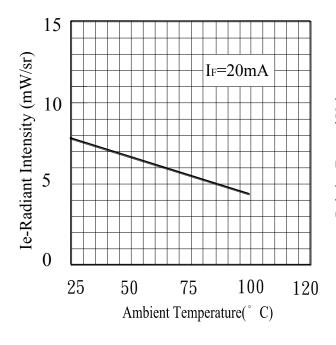


Fig.6 Relative Radiant Intensity vs.

Angular Displacement

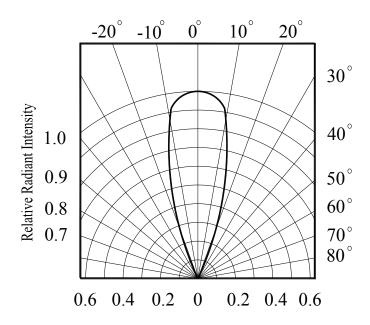
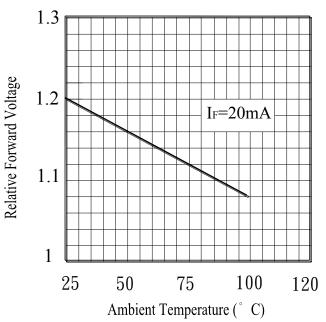


Fig.8 Forward Voltage vs.
Ambient Temperature(°C)

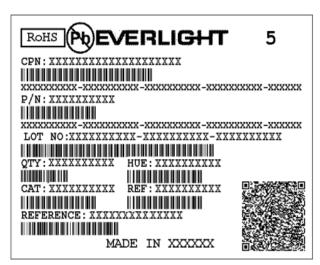




### **Packing Quantity Specification**

- 1. 200~500PCS/1Bag,5Bag/1Box
- 2. 10Boxes/1Carton

### **Label Form Specification**



CPN: Customer's Production Number

P/N : Production Number QTY: Packing Quantity

CAT: Ranks

**HUE: Peak Wavelength** 

REF: Reference

LOT No: Lot Number

#### **DISCLAIMER**

- EVERLIGHT reserves the right(s) on the adjustment of product material mix for the specification.
- 2. The product meets EVERLIGHT published specification for a period of twelve (12) months from date of shipment.
- 3. The graphs shown in this datasheet are representing typical data only and do not show guaranteed values.
- 4. When using this product, please observe the absolute maximum ratings and the instructions for using outlined in these specification sheets. EVERLIGHT assumes no responsibility for any damage resulting from the use of the product which does not comply with the absolute maximum ratings and the instructions included in these specification sheets.
- 5. These specification sheets include materials protected under copyright of EVERLIGHT. Reproduction in any form is prohibited without obtaining EVERLIGHT's prior consent.
- 6. This product is not intended to be used for military, aircraft, automotive, medical, life sustaining or life saving applications or any other application which can result in human injury or death. Please contact authorized Everlight sales agent for special application request.

# 单击下面可查看定价,库存,交付和生命周期等信息

>>Everlight(亿光)