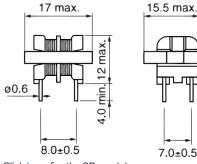
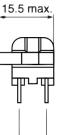
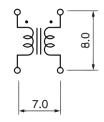


ST-110AH Aliases (UDLST00110AH00) KEMET, ST-110, DC Line Filters, Common Mode





Circuit diagram



General Information		
Series	ST-110	
Style	Through-Hole	
RoHS	Yes	
Miscellaneous	AM Band, Frequency Range: 0.5 To 7 MHz, Impedance: 27000 Ohms (0.5 MHz)	

Specifications		
Voltage DC	50 VDC	
Temperature Range	-20/+75°C	
DC Resistance	3 Ohms	

Click here for the 3D model.

Dimensions	
L	17mm MAX
W	15.5mm MAX
н	12mm MAX
LL	4mm MIN
S	8mm +/-0.5mm

Packaging Specifications	
Packaging	Tray, Box
Packaging Quantity	1000
Component Weight	3.3 g

Statements of suitability for certain applications are based on our knowledge of typical operating conditions for such applications, but are not intended to constitute - and we specifically disclaim - any warranty concerning suitability for a specific customer application or use. This Information is intended for use only by customers who have the requisite experience and capability to determine the correct products for their application. Any technical advice inferred from this Information or otherwise provided by us with reference to the use of our products is given gratis, and we assume no obligation or liability for the advice given or results obtained.

单击下面可查看定价,库存,交付和生命周期等信息

>>KEMET(基美)