

Features

- · Low Current Leakage
- · Low Cost
- · Small Outline Surface Mount Package
- Halogen Free. "Green" Device (Note 1)
- · Moisture Sensitivity Level 1
- Epoxy Meets UL 94 V-0 Flammability Rating
- Lead Free Finish/RoHS Compliant ("P" Suffix Designates RoHS Compliant. See Ordering Information)

Maximum Ratings

- Operating Junction Temperature Range: -55°C to +150°C
- Storage Temperature Range: -55°C to +150°C
- Thermal Resistance:357°C/W Junction to Ambient

MCC Part Number			Device Marking		Reverse Voltage V _R
BAW56			A1		100V
Forward Continuous Current	l _F		250mA		
Peak Forward Surge Current	I _{FSM}		4A 1A		t=1us,Non-Repetitive t=1s,Non-Repetitive
Power Dissipation	P _{TOT}		350mW		

Electrical Characteristics @ 25°C Unless Otherwise Specified

Maximum Forward Voltage	V_{F}	0.855V	I _{FM} =10mA,T _J =25°C (Note 2)
Maximum DC Reverse Current At Rated DC Blocking Voltage	I _R	0.5μA 50μA	V _R =100V,T _J =25°C V _R =75V,T _J =150°C
Typical Junction Capacitance	CJ	2.0pF	V _R =0.0V,f=1.0MHz
Reverse Recovery Time	t _{rr}	4.0ns	I_F =10mA, V_R =0V, R_L =50 Ω

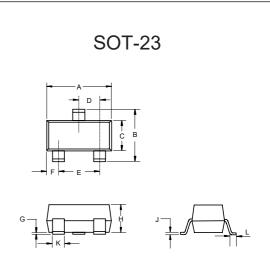
Note: 1. Halogen free "Green" products are defined as those which contain <900ppm bromine, <900ppm chlorine (<1500ppm total Br + Cl) and <1000ppm antimony compounds.

2. Pulse test: Pulse width 300 µsec, Duty cycle 2%

Internal Structure

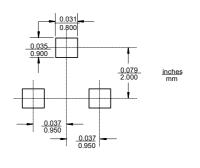


350mW 100Volt Dual Switching Diode



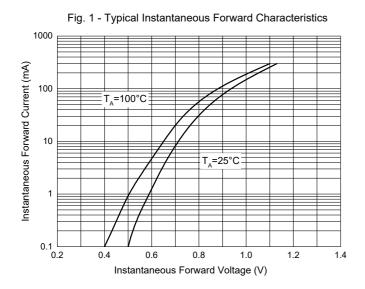
DIMENSIONS					
DIM	INCHES		MM		NOTE
DIIVI	MIN	MAX	MIN	MAX	NOTE
Α	0.110	0.120	2.80	3.04	
В	0.083	0.104	2.10	2.64	
С	0.047	0.055	1.20	1.40	
D	0.034	0.041	0.85	1.05	
E	0.067	0.083	1.70	2.10	
F	0.018	0.024	0.45	0.60	
G	0.0004	0.006	0.01	0.15	
Н	0.035	0.043	0.90	1.10	
J	0.003	0.007	0.08	0.18	
K	0.014	0.020	0.35	0.51	
L	0.007	0.020	0.20	0.50	

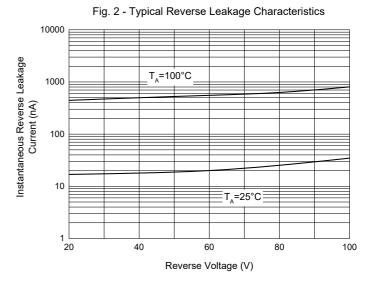
Suggested Solder Pad Layout

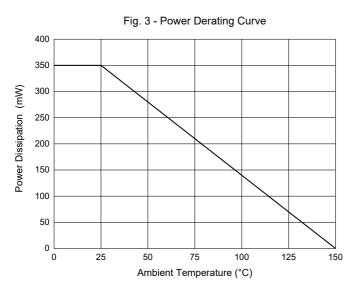




Curve Characteristics









Ordering Information

Device	Packing		
Part Number-TP	Tape&Reel: 3Kpcs/Reel		
Part Number-13P	Tape&Reel: 10Kpcs/Reel		

IMPORTANT NOTICE

Micro Commercial Components Corp. reserves the right to make changes without further notice to any product herein to make corrections, modifications, enhancements, improvements, or other changes. **Micro Commercial Components Corp**. does not assume any liability arising out of the application or use of any product described herein; neither does it convey any license under its patent rights, nor the rights of others. The user of products in such applications shall assume all risks of such use and will agree to hold **Micro Commercial Components Corp**, and all the companies whose products are represented on our website, harmless against all damages. **Micro Commercial Components Corp**, products are sold subject to the general terms and conditions of commercial sale, as published at

https://www.mccsemi.com/Home/TermsAndConditions.

LIFE SUPPORT

MCC's products are not authorized for use as critical components in life support devices or systems without the express written approval of Micro Commercial Components Corporation.

CUSTOMER AWARENESS

Counterfeiting of semiconductor parts is a growing problem in the industry. Micro Commercial Components (MCC) is taking strong measures to protect ourselves and our customers from the proliferation of counterfeit parts. MCC strongly encourages customers to purchase MCC parts either directly from MCC or from Authorized MCC Distributors who are listed by country on our web page cited below. Products customers buy either from MCC directly or from Authorized MCC Distributors are genuine parts, have full traceability, meet MCC's quality standards for handling and storage. MCC will not provide any warranty coverage or other assistance for parts bought from Unauthorized Sources. MCC is committed to combat this global problem and encourage our customers to do their part in stopping this practice by buying direct or from authorized distributors.

单击下面可查看定价,库存,交付和生命周期等信息

>>MCC(美微科)