

Features

- Halogen Free Available Upon Request By Adding Suffix "-HF"
- Lead Free Finish/RoHS Compliant (Note1) ("P"Suffix Designates Compliant. See Ordering Information)
- With Heat Sink on Top Vacuum Soldering Process Minimize The Solder Voids, Typical Voids are 2% and Max Voids Less Than 8%
- Epoxy Meets UL 94 V-0 Flammability Rating
- Any Mounting Position

50 Amp Glass Passivated Single Phase Bridge Rectifier 1200 Volts

Maximum Ratings

• Operating Junction Temperature Range: -55°C to +150°C

• Storage Temperature Range: -55°C to +150°C

• Thermal Resistance: 1.0°C/W Junction to Case

Mechanical Data

• Mounting Torque: 8.0 in-lbs Maximum

• Mounting Hole For #10 Screw

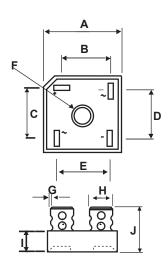
MCC Part Number	Device Marking	Maximum Recurrent Peak Reverse Voltage	Maximum RMS Voltage	Maximum DC Blocking Voltage
GBPC5012	GBPC5012	1200V	840V	1200V

Electrical Characteristics @ 25°C Unless Otherwise Specified

Average Forward Current	I _{F(AV)}	50A	T _C = 55°C With Heatsink
Peak Forward Surge Current	I _{FSM}	500A	8.3ms, Half Sine
Maximum Forward Voltage Drop Per Element	V_{F}	1.1V	I _{FM} = 25A Per Element; T _J = 25°C
Maximum DC Reverse Current at Rated DC Blocking Voltage	I _R	5μΑ 500μΑ	T _J = 25°C T _J = 125°C
Dielectric Strength, Terminals to Case, AC 1 Minute	V_{dis}	2.5KV	

Note: 1. High Temperature Solder Exemption Applied, See EU Directive Annex Notes 7a.

GBPC



DIMENSIONS						
DIM	INCHES		MM		NOTE	
DIIVI	MIN	MAX	MIN	MAX	NOTE	
Α	1.114	1.134	28.30	28.80		
В	0.634	0.673	16.10	17.10		
С	0.634	0.673	16.10	17.10		
D	0.543	0.583	13.80	14.80		
E	0.693	0.732	17.60	18.60		
F	0.197 N	lominal	5.00 N	lominal	Ф	
G	0.030	0.034	0.76	0.86		
Н	0.244	0.256	6.20	6.50		
I	0.291	0.335	7.40	8.50		
J	0.740	0.850	18.80	21.60		



Curve Characteristics

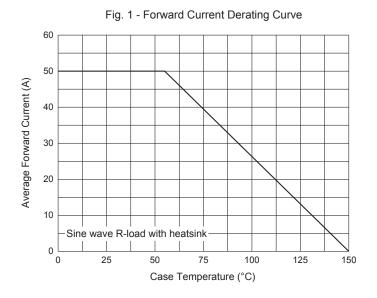
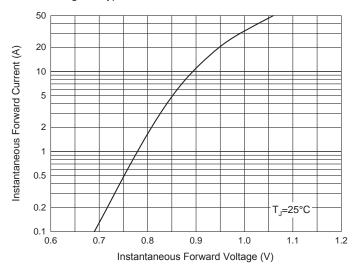


Fig. 3 - Typical Instantaneous Forward Characteristics



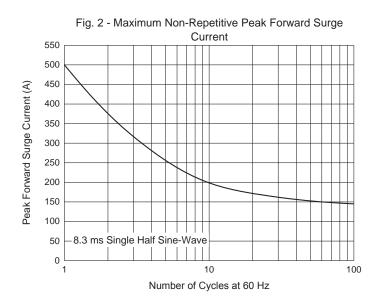
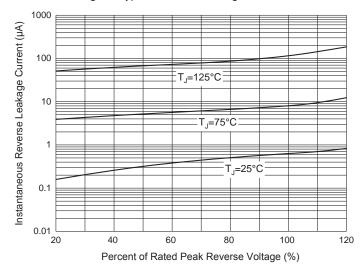


Fig. 4 - Typical Reverse Leakage Characteristics





Ordering Information

Device	Packing	
GBPC5012-BP	Bulk:50pcs/Box,400pcs/Carton	

Note: Adding "-HF" Suffix For Halogen Free, eg. GBPC5012-BP-HF

IMPORTANT NOTICE

Micro Commercial Components Corp. reserves the right to make changes without further notice to any product herein to make corrections, modifications, enhancements, improvements, or other changes. **Micro Commercial Components Corp**. does not assume any liability arising out of the application or use of any product described herein; neither does it convey any license under its patent rights, nor the rights of others. The user of products in such applications shall assume all risks of such use and will agree to hold **Micro Commercial Components Corp**, and all the companies whose products are represented on our website, harmless against all damages. **Micro Commercial Components Corp**, products are sold subject to the general terms and conditions of commercial sale, as published at

https://www.mccsemi.com/Home/TermsAndConditions.

LIFE SUPPORT

MCC's products are not authorized for use as critical components in life support devices or systems without the express written approval of Micro Commercial Components Corporation.

CUSTOMER AWARENESS

Counterfeiting of semiconductor parts is a growing problem in the industry. Micro Commercial Components (MCC) is taking strong measures to protect ourselves and our customers from the proliferation of counterfeit parts. MCC strongly encourages customers to purchase MCC parts either directly from MCC or from Authorized MCC Distributors who are listed by country on our web page cited below. Products customers buy either from MCC directly or from Authorized MCC Distributors are genuine parts, have full traceability, meet MCC's quality standards for handling and storage. MCC will not provide any warranty coverage or other assistance for parts bought from Unauthorized Sources. MCC is committed to combat this global problem and encourage our customers to do their part in stopping this practice by buying direct or from authorized distributors.

单击下面可查看定价,库存,交付和生命周期等信息

>>MCC(美微科)