

SCA114T and SCA124T Series

Stand Alone Inclinometer

Current Output

FEATURES

- ±30° or ±90° for inclination measurement
- 4...20mA current loop output
- · 10...36V supply voltage
- High repeatability/stability 0,03°
- >20 000g shock resistant sensing element
- · IP67 housing
- Standard M12 sensor connectror
- · Reverse polarity protected

BENEFITS

- · Excellent long term stability
- · Outstanding shock durability
- · Harsh environment robustness

APPLICATIONS

- · Platform tilt measurement
- · Equipment and instrument condition monitoring
- · Inclination based position measurement
- · Rotational orientation measurement (dual axis)

For customised product please contact VTI Technologies

| ELECTRICA | AL CHARACTER | STICS | | | | |
|----------------|----------------|-------|-----|------|-------|--|
| Parameter | Condition | Min. | Тур | Max. | Units | |
| Supply voltage | Non stabilized | 10 | | 36 | ٧ | |
| Output | Current output | 4 | | 20 | mA | |
| Output (1 | Voltage output | 1 | | 5 | V | |
| Output (2 | Voltage output | 0 | | 10 | V | |

| Parameter | Condition | SCA114T-D02FA | SCA114T-D04FA | SCA124T-D02FA | SCA124T-D04FA | Units |
|------------------------------|---------------------|---------------|---------------|---------------|---------------|-------|
| Measuring range (FS) | | ± 30 | ± 90 | ±30 | ±90 | 0 |
| Measuring direction | (see "Directions") | χ | Χ | Х-Ү | Х-Ү | |
| Repeatability ⁽³⁾ | @ 0° position | <0.03 | <0.03 | <0.03 | <0.03 | 0 |
| Resolution / Noise | DC 10 Hz | 0.003 | 0.003 | 0.003 | 0.003 | 0 |
| Offset (4,5 | 0° position | 12 | 12 | 12 | 12 | mA |
| Offset accuracy (5 | Deviation @ 0° | 0.08 | 0.25 | 0.08 | 0.25 | 0 |
| Sensitivity (3 | | ±8 | ±8 | ±8 | ±8 | mA/FS |
| Cross-axis sensitivity (6 | | 4 | 4 | 4 | 4 | % |
| Frequency response | LP (-3 dB point) (7 | 1 | 1 | 1 | 1 | Hz |
| Operating temperature | | -40 +85 | -40 +85 | -40 +85 | -40 +85 | °C |
| Long term stability | 500 h @ 23°C | 0.03 | 0.03 | 0.03 | 0.03 | 0 |
| Housing | Closed connector | IP67 | IP67 | IP67 | IP67 | |

| Note 1. | Output current measured over 250Ω load resistor. | |
|---------|---|--|
| | | |

Note 2. Output current measured over 500Ω load resistor.

Note 3. Output function trigonometrical (sine curve) ; φ = arcsin(I_{out})

Note 4. Offset specified as Output @ 0°.

Note 5. Mounting accuracy depending. Position should be calibrated. See measuring positions.

Note 6. The cross-axis sensitivity determines how much acceleration or inclination, perpendicular

to the measuring axis, couples to the output. The total cross-axis sensitivity is the geometric sum of the sensitivities of the two axises which are perpendicular to

the measuring axis.

Note 7. The output has true DC (OHz) response.



MEASURING DIRECTIONS

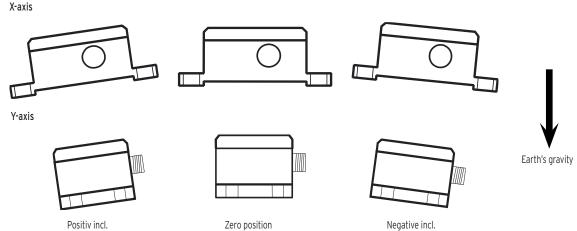


Figure 1. Positionst

Notes:

- It is important that the part is parallel to the mounting plane, and that the output equals the zero value when sensor is in zero position.
- Please note the picture above which provides information on how the output of the accelerometer behaves in different circumstances when assembled. Please also note that you can rotate the part around the measuring plane for optimum mounting location.

ELECTRICAL CONNECTION

MECHANICAL SPECIFICATION

| Pin# | Function |
|------|--------------|
| 1 | X-axis 420mA |
| 2 | X-axis 420mA |
| 3 | Y-axis 420mA |
| 4 | Y-axis 420mA |
| 5 | Shield (GND) |

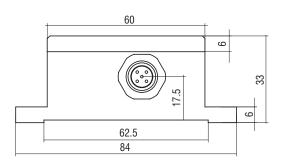
Total weight: approx. 200 grams
Protection class: IP67
Housing: Anodized aluminium

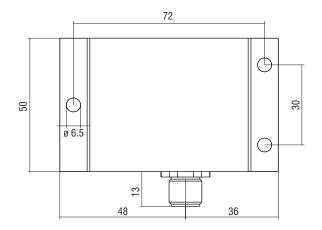
Mounting

The sensor module is to be mounted with 3 screws, dimension M6. Mounting torque 10±2Nm.

SENSOR DIMENSIONS

Dimensions in mm.





VTI Technologies Oy Myllynkivenkuja 6 P.O. Box 27 FI-O1621 Vantaa Finland Tel. +358 9 879181 Fax +358 9 87918791 sales@vti.fi

VTI Technologies Oy Frankfurt Branch Rennbahnstr. 72-74 D-60528 Frankfurt am Main Germany Tel. +49 69 6786 880 Fax +49 69 6786 8829 sales.de@vti.fi VTI Technologies, Inc. One Park Lane Blvd. Suite 804 - East Tower Dearborn, MI 48126 USA Tel. +1 313 425 0850





单击下面可查看定价,库存,交付和生命周期等信息

>>Murata(村田)