



LOW VF SCHOTTKY RECTIFIER

VOLTAGE 60 Volt CURRENT 20 Ampere

FEATURES

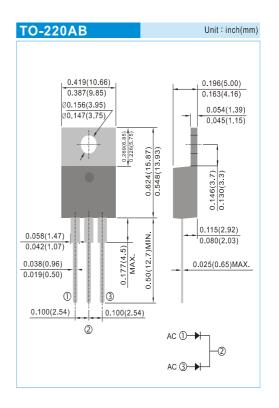
- Low forward voltage drop, low power loss
- High efficiency operation
- Lead free in compliance with EU RoHS 2011/65/EU directive
- Green molding compound as per IEC61249 Std. . (Halogen Free)

MECHANICAL DATA

· Case: TO-220AB, Plastic

• Terminals : Solderable per MIL-STD-750, Method 2026

• Weight: 0.067 ounces, 1.89 grams



MAXIMUM RATINGS(TA=25°C unless otherwise noted)

PARAMETER		SYMBOL	VALUE	UNIT
Maximum repetitive peak reverse voltage		VRRM	60	V
Maximum rms voltage		VRMS	42	V
Maximum dc blocking voltage		VR	60	V
Maximum average forward rectified current	per device per diode	l f(AV)	20 10	А
Peak forward surge current : 8.3ms single half sine-wave superimposed on rated load	per diode	IFSM	150	А
Typical junction capacitance (V _R =4V, f=1MHz)		C1	480	pF
Typical thermal resistance per diode	(Note 1)	R⊕JC	1.5	°C/W
Operating junction temperature range		Tu	-55 to + 150	°
Storage temperature range		Тѕтс	-55 to + 150	°C

Note: 1. Mounted on infinite heatsink.

November 2,2016-REV.03 PAGE . 1





ELECTRICAL CHARACTERISTICS(Ta=25°C unless otherwise noted)

PARAMETER	SYMBOL	TEST CONDITIONS		MIN.	TYP.	MAX.	UNIT
Breakdown voltage per diode	VBR	I R=0.5mA		60	-	-	V
Instantaneous forward voltage per diode	VF	I F=3A I F=5A I F=10A	T _J =25°C		0.37 0.41 0.51	- - 0.57	V
			TJ=125°C		0.31 0.38 -		V
Reverse current per diode	l R	V _R =42V		-	45	-	μΑ
		VR=60V	TJ=25°C TJ=125°C	-	95 20	220 -	μA mA





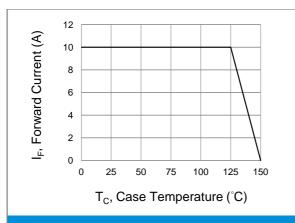


Fig.1 Forward Current Derating Curve

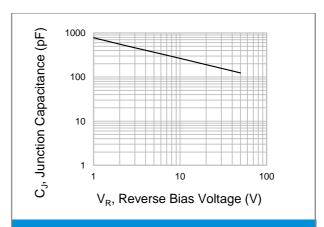


Fig.2 Typical Junction Capacitance

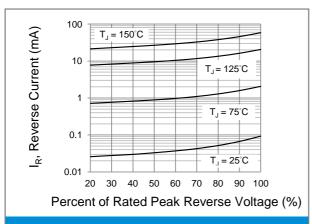


Fig.3 Typical Reverse Characteristics

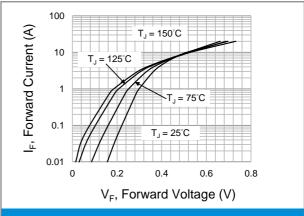


Fig.4 Typical Forward Characteristics

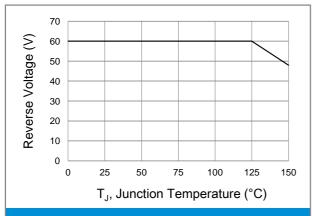


Fig.5 Operating Temperature Derating Curve





Part No_packing code_Version

SBM2060VCT_T0_00001

For example:



Packing Code XX				Version Code XXXXX			
Packing type	1 st Code	Packing size code	2 nd Code	HF or RoHS	1 st Code	2 nd ~5 th Code	
Tape and Ammunition Box (T/B)	Α	N/A	0	HF	0	serial number	
Tape and Reel (T/R)	R	7"	1	RoHS	1	serial number	
Bulk Packing (B/P)	В	13"	2				
Tube Packing (T/P)	Т	26mm	X				
Tape and Reel (Right Oriented) (TRR)	S	52mm	Y				
Tape and Reel (Left Oriented) (TRL)	L	PANASERT T/B CATHODE UP (PBCU)	U		-		
FORMING	F	PANASERT T/B CATHODE DOWN (PBCD)	D				





Disclaimer

- Reproducing and modifying information of the document is prohibited without permission from Panjit International Inc..
- Panjit International Inc. reserves the rights to make changes of the content herein the document anytime without notification. Please refer to our website for the latest document.
- Panjit International Inc. disclaims any and all liability arising out of the application or use of any product including damages incidentally and consequentially occurred.
- Panjit International Inc. does not assume any and all implied warranties, including warranties
 of fitness for particular purpose, non-infringement and merchantability.
- Applications shown on the herein document are examples of standard use and operation.
 Customers are responsible in comprehending the suitable use in particular applications.
 Panjit International Inc. makes no representation or warranty that such applications will be suitable for the specified use without further testing or modification.
- The products shown herein are not designed and authorized for equipments requiring high level of reliability or relating to human life and for any applications concerning life-saving or life-sustaining, such as medical instruments, transportation equipment, aerospace machinery et cetera. Customers using or selling these products for use in such applications do so at their own risk and agree to fully indemnify Panjit International Inc. for any damages resulting from such improper use or sale.
- Since Panjit uses lot number as the tracking base, please provide the lot number for tracking when complaining.

单击下面可查看定价,库存,交付和生命周期等信息

>>Panjit(强茂)