



#### **SURFACE MOUNT RECTIFIER**

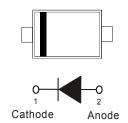
VOLTAGE 400~1000 Volt CURRENT 2 Ampere

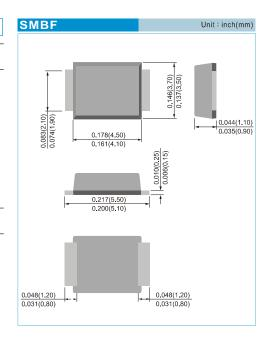
#### **FEATURES**

- Plastic package has Underwriters Laboratory Flammability Classification 94V-O
- · Easy pick and place
- · Glass passivated junction
- Ultra Thin Profile Package for Space Constrained Utilization
- · Package suitable for Automated Handling
- $\bullet$  Lead free in compliance with EU RoHS 2011/65/EU directive.
- Green molding compound as per IEC61249 Std. . (Halogen Free)

#### **MECHANICAL DATA**

- · Case : SMBF molded plastic
- Terminals : Solder plated, solderable per MIL-STD-750, Method 2026
- · Approx. Weight: 0.0018 ounces, 0.05 grams
- · Polarity: Color band denotes cathode end





#### MAXIMUM RATINGS AND ELECTRICAL CHARACTERISTICS (TA=25°C unless otherwise noted)

PARAMETER	SYMBOL	S2GGF	S2JGF	S2KGF	S2MGF	UNITS
Recurrent Peak Reverse Voltage	V <sub>RRM</sub>	400	600	800	1000	V
RMS Voltage	V <sub>RMS</sub>	280	420	560	700	V
DC Blocking Voltage	V <sub>R</sub>	400	600	800	1000	V
Average Forward Current	I <sub>F(AV)</sub>		Α			
Peak Forward Surge Current : 8.3ms single half sine-wave superimposed on rated load	I <sub>FSM</sub>	70				А
Forward Voltage at 2A	V <sub>F</sub>	1.1				٧
DC Reverse Current at Rated T <sub>J</sub> =25°C DC Blocking Voltage	I <sub>R</sub>	1			μА	
Typical Junction Capacitance VR=4V,1MHz	C	18				pF
Typical Thermal Resistance ,Junction to Lead (Note 1)  Junction to Ambient (Note 2)	$R_{_{\theta JA}}$	20 135			°C / W	
Operating Junction Temperature and Storage Temperature Range	T <sub>J</sub> ,T <sub>STG</sub>	-55 to +150			°C	

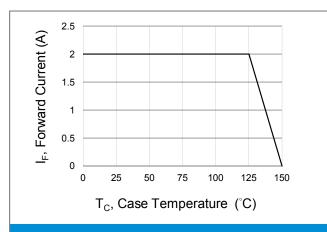
NOTES:1.Mounted on an FR4 PCB, single-sided copper, with 100cm<sup>2</sup> copper pad area.

2.Mounted on an FR4 PCB, single-sided copper, mini pad.

May 11,2016-REV.01 PAGE . 1







**Fig.1 Forward Current Derating Curve** 

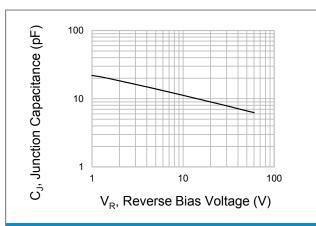


Fig.2 Typical Junction Capacitance

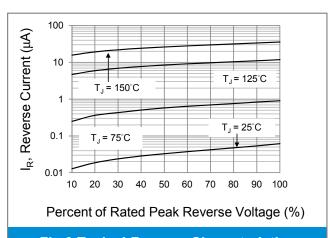


Fig.3 Typical Reverse Characteristics

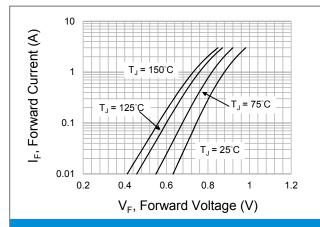
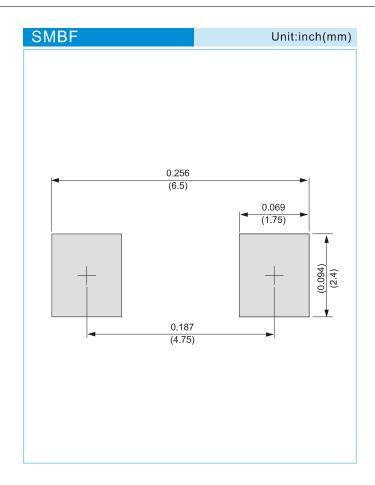


Fig.4 Typical Forward Characteristics





#### MOUNTING PAD LAYOUT



#### **ORDER INFORMATION**

• Packing information

T/R - 5K per 13" plastic Reel





#### Part No\_packing code\_Version

S2GGF\_R2\_00001

# For example : RB500V-40\_R2\_00001

Part No.

**Serial number** 

Version code means HF

Packing size code means 13"

Packing type means T/R

Packing Code XX				Version Code XXXXXX				
Packing type	1 <sup>st</sup> Code	Packing size code	2 <sup>nd</sup> Code	HF or RoHS	1 <sup>st</sup> Code	2 <sup>nd</sup> ~5 <sup>th</sup> Code		
Tape and Ammunition Box (T/B)	Α	N/A	0	HF	0	serial number		
Tape and Reel (T/R)	R	7"	1	RoHS	1	serial number		
Bulk Packing (B/P)	В	13"	2					
Tube Packing (T/P)	Т	26mm	X					
Tape and Reel (Right Oriented) (TRR)	S	52mm	Y					
Tape and Reel (Left Oriented) (TRL)	L	PANASERT T/B CATHODE UP (PBCU)	U					
FORMING	F	PANASERT T/B CATHODE DOWN (PBCD)	D					





#### Disclaimer

- Reproducing and modifying information of the document is prohibited without permission from Panjit International Inc..
- Panjit International Inc. reserves the rights to make changes of the content herein the document anytime without notification. Please refer to our website for the latest document.
- Panjit International Inc. disclaims any and all liability arising out of the application or use of any product including damages incidentally and consequentially occurred.
- Panjit International Inc. does not assume any and all implied warranties, including warranties
  of fitness for particular purpose, non-infringement and merchantability.
- Applications shown on the herein document are examples of standard use and operation.
   Customers are responsible in comprehending the suitable use in particular applications.
   Panjit International Inc. makes no representation or warranty that such applications will be suitable for the specified use without further testing or modification.
- The products shown herein are not designed and authorized for equipments requiring high level of reliability or relating to human life and for any applications concerning life-saving or life-sustaining, such as medical instruments, transportation equipment, aerospace machinery et cetera. Customers using or selling these products for use in such applications do so at their own risk and agree to fully indemnify Panjit International Inc. for any damages resulting from such improper use or sale.
- Since Panjit uses lot number as the tracking base, please provide the lot number for tracking when complaining.

## 单击下面可查看定价,库存,交付和生命周期等信息

>>Panjit(强茂)