

Glass Passivated Bridge Rectifier

Voltage

1000 V

Current

6A

HF

Features

• Ideal for printed circuit boards

- UL recognition file number E526209
- Lead free in compliance with EU RoHS 2.0
- Halogen-free according to IEC 61249 standard

Mechanical Data

• Case : DXK Package

• Terminals : Solderable per MIL-STD-750, Method 2026

• Approx. Weight: 1.29 grams

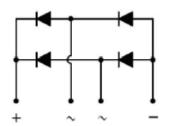
Application

- USB PD & NB Adapter(<65W)
- Monitor power adapter (<100W)
- Consumer Power (<150W)
- Quick Charger (>45W)

Key Parameters			
Parameter	Value		
V _{RRM}	1000V		
I _F (AV)	6A		
I _{FSM}	150A		
I _R	5uA		
Package	DXK		

DXK







Maximum Ratings and Thermal Characteristics ($T_A = 25$ °C unless otherwise noted)

PARAMETER		SYMBOL	LIMIT	UNITS
Maximum Repetitive Peak Reverse Voltage		V _{RRM}	1000	V
Maximum RMS Voltage		V_{RMS}	700	V
Maximum DC Blocking Voltage		V _{DC}	1000	V
Maximum Average Forward Current	With heatsink		6	А
	Without heatsink	I _{F(AV)}	1.9	
Peak Forward Surge Current : 8.3 ms Single Half Sine-Wave Superimposed On Rated Load	@ T _A = 25 °C		150	А
	@ T _A = 125 °C	I _{FSM}	120	
Peak Forward Surge Current : 1.0 ms Single Half Square -Wave Superimposed On Rated Load	@ T _A = 25 °C		230	А
	@ T _A = 125 °C	IFSM	190	
I ² t rating for fusing (t = 8.3ms)	I²t	93.37	A ² S	
Typical Junction Capacitance Measured at 1 MHZ And Applied $V_R = 4$	C _J	42	pF	
	R _θ ЈА	20	°C/W	
Typical Thermal Resistance (Note 1) (Rejl	12		
		R _{θJc}		
Operating junction and storage temperature range		T _J , T _{STG}	-55~150	°C
Mounting torque @ Recommend torque:5kg□cm		Tor	8	Kg.cm

Electrical Characteristics (T_A = 25 °C unless otherwise noted)

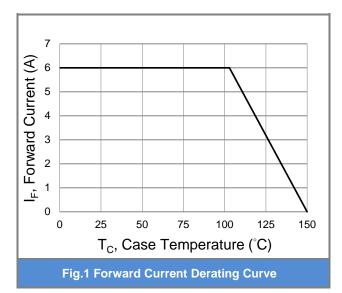
PARAMETER	SYMBOL	TEST CONDITION	MIN.	TYP.	MAX.	UNITS
Forward Voltage	V _F	I _F = 3 A, T _J = 25 °C	-	-	1.05	V
Reverse Current	I _R	V _R = 1000 V, T _J = 25 °C	-	-	5	^
		V _R = 1000 V,T _J = 125 °C	-	-	100	uA

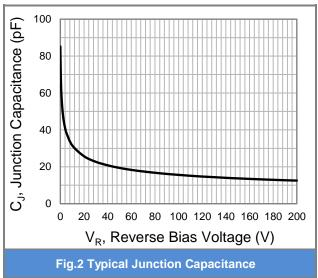
NOTES:

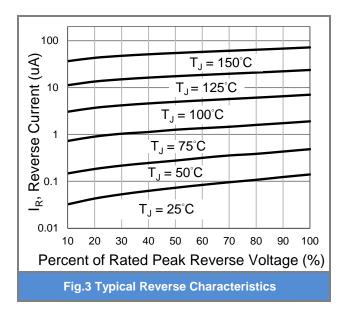
1. Device mounted on 10 cm * 9.4 cm * 2.6 cm Fin type heat sink

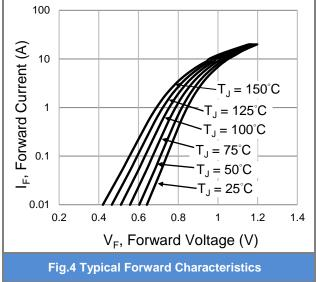


TYPICAL CHARACTERISTIC CURVES







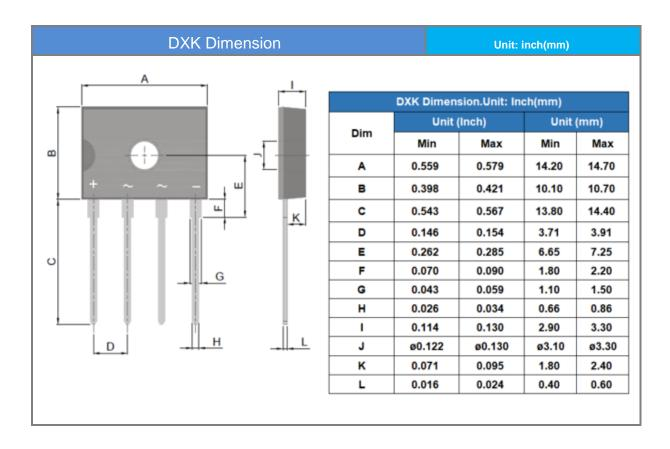




Part No. Marking Code Version

Approved Part No.	Package Type	Packing Type	Marking
DXK610	DXK	35pcs / Tube	DXK610

Packaging Information





Disclaimer

- Reproducing and modifying information of the document is prohibited without permission from Panjit International Inc..
- Panjit International Inc. reserves the rights to make changes of the content herein the document anytime without notification. Please refer to our website for the latest document.
- Panjit International Inc. disclaims any and all liability arising out of the application or use of any product including damages incidentally and consequentially occurred.
- Panjit International Inc. does not assume any and all implied warranties, including warranties of fitness for particular purpose, non-infringement and merchantability.
- Applications shown on the herein document are examples of standard use and operation. Customers are
 responsible in comprehending the suitable use in particular applications. Panjit International Inc. makes no
 representation or warranty that such applications will be suitable for the specified use without further testing or
 modification.
- The products shown herein are not designed and authorized for equipments requiring high level of reliability or relating to human life and for any applications concerning life-saving or life-sustaining, such as medical instruments, transportation equipment, aerospace machinery et cetera. Customers using or selling these products for use in such applications do so at their own risk and agree to fully indemnify Panjit International Inc. for any damages resulting from such improper use or sale.
- Since Panjit uses lot number as the tracking base, please provide the lot number for tracking when complaining.

单击下面可查看定价,库存,交付和生命周期等信息

>>Panjit(强茂)