

Glass Passivated Bridge Rectifier

Voltage 1000 V Current 8A

Features

- UL recognition file number E228882
- Ideal for printed circuit boards
- Lead free in compliance with EU RoHS 2.0
- Green molding compound as per IEC 61249 standard

Mechanical Data

• Case: GBU-1 Package

• Terminals : Solderable per MIL-STD-750, Method 2026

• Approx. Weight: 0.134 ounces, 3.8 grams

Application

- Desktop/Workstation 80+ Silver & Gold Standard
- Server Power Supply 90+ Platinum & Titanium Standard
- Home Appliances Air Con
- Telecom Power Supply Networking station, data center SMPS





Maximum Ratings and Thermal Characteristics ($T_A = 25$ °C unless otherwise noted)

PARAMETER	SYMBOL	LIMIT	UNITS	
Maximum Repetitive Peak Reverse Voltage		V_{RRM}	1000	V
Maximum RMS Voltage		V_{RMS}	700	V
Maximum DC Blocking Voltage		V _{DC}	1000	V
Maximum Average Forward Current		I _{F(AV)}	8	Α
Peak Forward Surge Current : 8.3 ms Single Half Sine-Wave Superimposed On Rated Load	@ T _A = 25 °C @ T _A = 125 °C	I _{FSM}	180 144	А
Peak Forward Surge Current : 1.0 ms Single Half Sine-Wave Superimposed On Rated Load	@ T _A = 25 °C @ T _A = 125 °C	I _{FSM}	360 288	Α
I ² t rating for fusing (t = 8.3ms)		I²t	134.4	A ² S
Typical Junction Capacitance Measured at 1 MHZ And Applied $V_R = 4 \text{ V}$		Сл	72	pF
Typical Thermal Resistance ^(Note 2)		Rejc	1.6	°C/W
Operating Junction Temperature Range		TJ	-55~150	°C
Storage Temperature Range		T _{STG}	-55~150	°C

Electrical Characteristics (T_A = 25 °C unless otherwise noted)

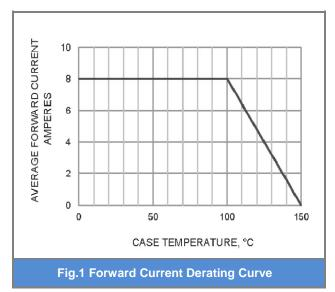
PARAMETER	SYMBOL	TEST CONDITION	MIN.	TYP.	MAX.	UNITS
Forward Voltage	V _F	I _F = 4 A, T _J = 25 °C	-	1	1.05	V
Reverse Current	I _R	V _R = 1000 V, T _J = 25 °C	c		5	•
		V _R = 1000 V,T _J = 125 °C	-	-	500	uA

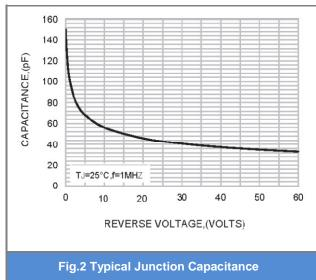
NOTES:

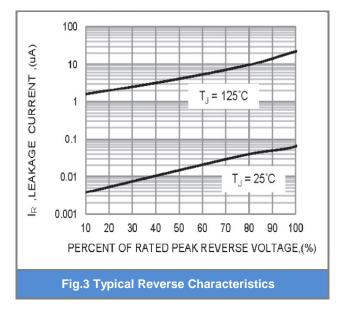
- 1. Mounted on a FR4 PCB standard pad
- 2. Device mounted on 150 mm * 150 mm * 1.6 mm Cu Plate heatsink.

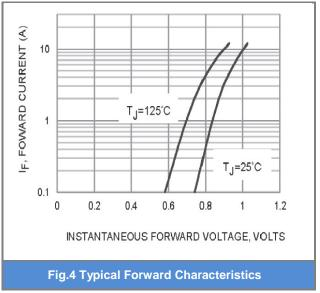


TYPICAL CHARACTERISTIC CURVES







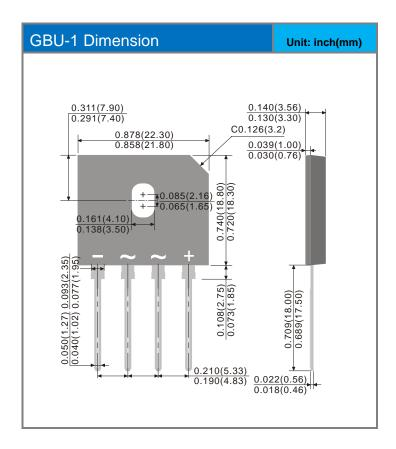




Part No. Packing Code Version

Part No. Packing Code	Package Type	Packing Type	Marking	
GBU8MP_B0_00101	GBU-1	250 pcs / Box	GBU8MP	

Packaging Information





Disclaimer

- Reproducing and modifying information of the document is prohibited without permission from Panjit International Inc..
- Panjit International Inc. reserves the rights to make changes of the content herein the document anytime without notification. Please refer to our website for the latest document.
- Panjit International Inc. disclaims any and all liability arising out of the application or use of any product including damages incidentally and consequentially occurred.
- Panjit International Inc. does not assume any and all implied warranties, including warranties of fitness for particular purpose, non-infringement and merchantability.
- Applications shown on the herein document are examples of standard use and operation. Customers are
 responsible in comprehending the suitable use in particular applications. Panjit International Inc. makes no
 representation or warranty that such applications will be suitable for the specified use without further testing or
 modification.
- The products shown herein are not designed and authorized for equipments requiring high level of reliability or relating to human life and for any applications concerning life-saving or life-sustaining, such as medical instruments, transportation equipment, aerospace machinery et cetera. Customers using or selling these products for use in such applications do so at their own risk and agree to fully indemnify Panjit International Inc. for any damages resulting from such improper use or sale.
- Since Panjit uses lot number as the tracking base, please provide the lot number for tracking when complaining.

单击下面可查看定价,库存,交付和生命周期等信息

>>Panjit(强茂)