



SURFACE MOUNT SCHOTTKY BARRIER

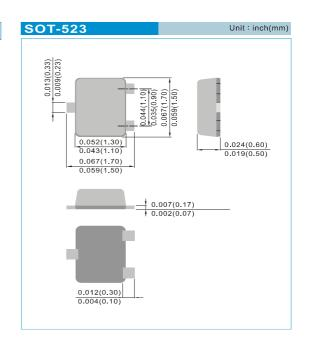
VOLTAGE 30 Volt CURRENT 0.2 Ampere

FEATURES

- · Low turn-on voltage
- · Fast switching
- PN Junction Guard Ring for Transient and ESD Protection.
- · Lead free in compliance with EU RoHS 2.0
- · Green molding compound as per IEC 61249 standard

MECHANICAL DATA

- · Case: SOT-523, Plastic
- Terminals: Solderable per MIL-STD-750, Method 2026
- · Approx. Weight: 0.00007 ounces, 0.002 grams

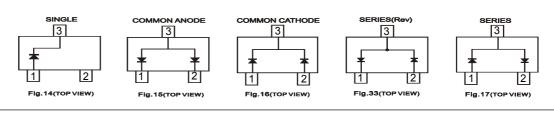


MAXIMUM RATINGS AND ELECTRICAL CHARACTERISTICS (TA=25°C unless otherwise noted)

PARAMETER	SYMBOL	BAT54TB	BAT54ATB	BAT54CTB	BAT54RTB	BAT54STB	UNITS
Marking code	-	LV	LW	LX	LG	LY	-
Peak Repetitive Reverse Voltage	V _{RRM}	30					
Average Forward Current	lo	0.2					
Peak Forward Surge Current, 1s	I _{FSM}	0.6					
Instantaneous Forward Voltage at IF=1mA at I F=100mA	V _F	0.32 0.6					
DC Reverse Current at Rated DC Blocking Voltage@VR=25V	I _R	2					
Typical Junction Capacitance at V _R =0V, f=1MHz	C	10					
Typical Thermal Resistance, Junction to Ambient (Note 1)	RөJA	833					
Operating Junction and Storage Temperature Range	T _J , T _{STG}	-55 to +125					°C
Circuit Figure	-	Single	Common Anode	Common Cathode	Series (Rev)	Series	-

Note:

1. Mounted on minimum pad layout.



March 26,2019-REV.09 PAGE . 1





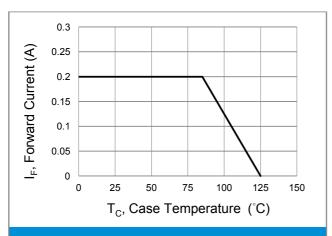


Fig.1 Forward Current Derating Curve

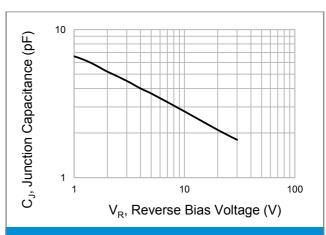


Fig.2 Typical Junction Capacitance

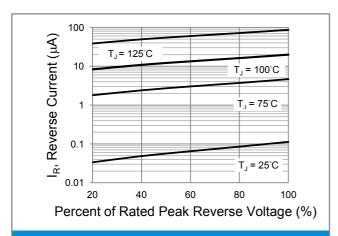


Fig.3 Typical Reverse Characteristics

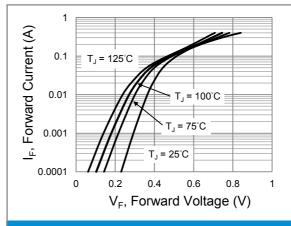


Fig.4 Typical Forward Characteristics

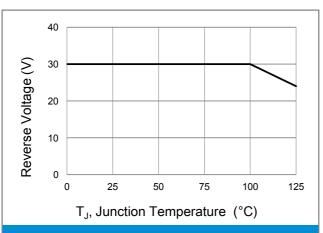
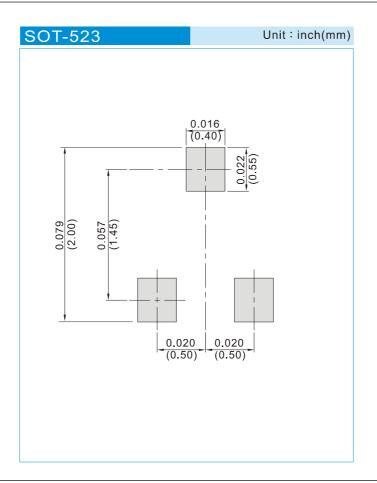


Fig.5 Operating Temperature Derating Curve





MOUNTING PAD LAYOUT



ORDER INFORMATION

• Packing information

T/R - 4K per 7" plastic Reel





Part No_packing code_Version

BAT54TB_R1_00001

For example:



Packing Code XX					Version Code XXXXX			
Packing type	1 st Code	Packing size code	2 nd Code	HF or RoHS	1 st Code	2 nd ~5 th Code		
Tape and Ammunition Box (T/B)	Α	N/A	0	HF	0	serial number		
Tape and Reel (T/R)	R	7"	1	RoHS	1	serial number		
Bulk Packing (B/P)	В	13"	2					
Tube Packing (T/P)	Т	26mm	X					
Tape and Reel (Right Oriented) (TRR)	S	52mm	Y					
Tape and Reel (Left Oriented) (TRL)	L	PANASERT T/B CATHODE UP (PBCU)	U					
FORMING	F	PANASERT T/B CATHODE DOWN (PBCD)	D					





Disclaimer

- Reproducing and modifying information of the document is prohibited without permission from Panjit International Inc..
- Panjit International Inc. reserves the rights to make changes of the content herein the document anytime without notification. Please refer to our website for the latest document.
- Panjit International Inc. disclaims any and all liability arising out of the application or use of any product including damages incidentally and consequentially occurred.
- Panjit International Inc. does not assume any and all implied warranties, including warranties
 of fitness for particular purpose, non-infringement and merchantability.
- Applications shown on the herein document are examples of standard use and operation.
 Customers are responsible in comprehending the suitable use in particular applications.
 Panjit International Inc. makes no representation or warranty that such applications will be suitable for the specified use without further testing or modification.
- The products shown herein are not designed and authorized for equipments requiring high level of reliability or relating to human life and for any applications concerning life-saving or life-sustaining, such as medical instruments, transportation equipment, aerospace machinery et cetera. Customers using or selling these products for use in such applications do so at their own risk and agree to fully indemnify Panjit International Inc. for any damages resulting from such improper use or sale.
- Since Panjit uses lot number as the tracking base, please provide the lot number for tracking when complaining.

单击下面可查看定价,库存,交付和生命周期等信息

>>Panjit(强茂)