



#### **FAST SWITCHING SURFACE MOUNT DIODES**

VOLTAGE 100 Volt POWER 500 mWatt

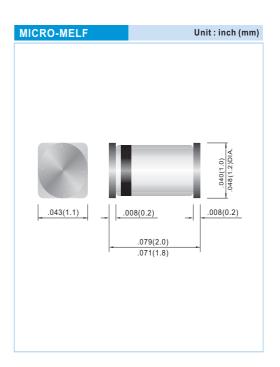
#### **FEATURES**

- · Fast switching Speed.
- Surface Mount Package Ideally Suited For Automatic Insertion.
- · Silicon Epitaxal Planar Construction.
- Lead free in compliance with EU RoHS 2.0

#### **MECHANICAL DATA**

- · Case: MICRO MELF, Glass
- Terminals: Solderable per MIL-STD-750, Method 2026
- Polarity: Cathode Band
- · Marking: Cathode Band Only
- Weight: 0.011 gramsPacking information
  - T/R 2.5K per 7" plastic reel

T/R - 10K per 13" plastic reel



#### MAXIMUM RATINGS AND ELECTRICAL CHARACTERISTICS (TJ = 25°C unless otherwise noted)

PARAMETER	SYMBOL	MCL4148	UNITS
Peak Reverse Voltage	V <sub>RM</sub>	100	٧
Maximum Average Forward Current at Ta=25 °C And f ≥50Hz	I <sub>F(AV)</sub>	150	mA
Surge Forward Current at t < 1s and Tj= =25 °C	I <sub>FSM</sub>	500	mA
Power Dissipation at Tamb= 25 °C	P <sub>тот</sub>	500	mW
Maximum Forward Voltage at I <sub>F</sub> =10mA	V <sub>F</sub>	1.0	V
Maximum Leakage Current at $V_R$ =20V at $V_R$ =75V at $V_R$ =20V , $T_J$ = 150°C	I <sub>R</sub>	25 5 50	nA μA μA
Maximum Capacitance at V <sub>F</sub> =V <sub>R</sub> =0	C <sub>J</sub>	4	pF
Maximum Reverse Recovery Time From $I_F = I_R = 10$ mA to $I_{RR} = -1$ mA , $V_R = 6$ V $R_L = 100$ Ω	t <sub>rr</sub>	4	ns
Typical Thermal Resistance	$R_{_{\theta JA}}$	300	°C/W
Junction Temperature and Storage Temperature Range	T <sub>J</sub> ,T <sub>s</sub>	-65 to +175	°C

#### NOTE:

- 1. CJ at VR=0, f=1MHZ
- 2. From IF=10mA to IR=1mA, VR=6Volts, RL=100 $\Omega$

June 10,2019-REV.04 PAGE . 1





#### **RATING AND CHARACTERISTIC CURVES**

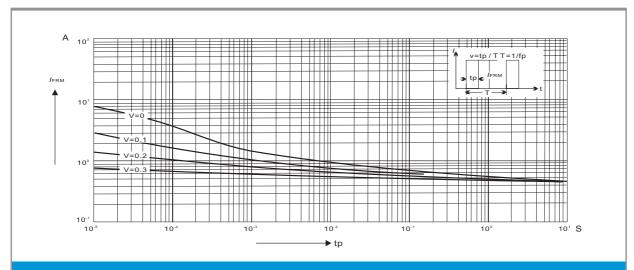


Fig. 1 ADMISSIBLE REPETITIVE PEAK FORWARD CURRENT VERSUS PULSE DURATION

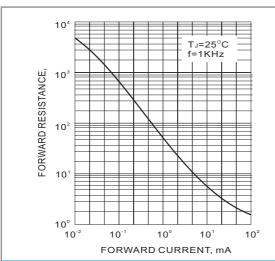


Fig.2-DYNAMIC FORWARD RESISTANCE VERSUS FORWARD CURRENT

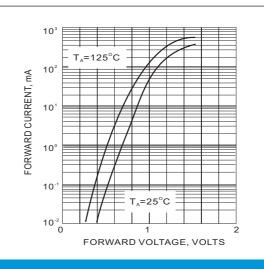
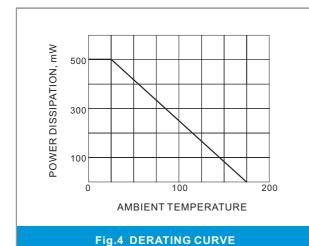


Fig.3 FORWARD CHARACTERISTICS



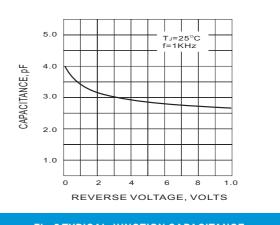
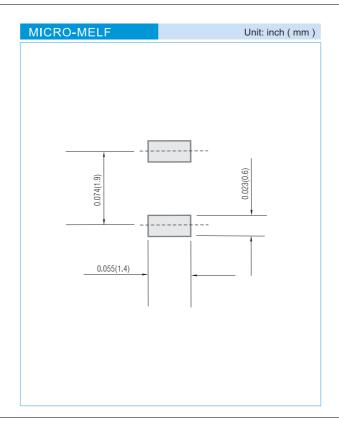


Fig.5 TYPICAL JUNCTION CAPACITANCE





#### **MOUNTING PAD LAYOUT**



#### **ORDER INFORMATION**

Packing information

T/R - 10K per 13" plastic Reel

T/R - 2.5K per 7" plastic Reel

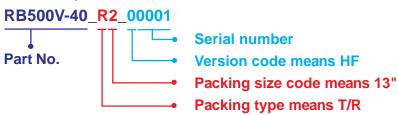




### Part No\_packing code\_Version

MCL4148\_R1\_10001 MCL4148\_R2\_10001

# For example :



Packing Code XX				Version Code XXXXX		
Packing type	1 <sup>st</sup> Code	Packing size code	2 <sup>nd</sup> Code	HF or RoHS	1 <sup>st</sup> Code	2 <sup>nd</sup> ~5 <sup>th</sup> Code
Tape and Ammunition Box (T/B)	Α	N/A	0	HF	0	serial number
Tape and Reel (T/R)	R	7"	1	RoHS	1	serial number
Bulk Packing (B/P)	В	13"	2			
Tube Packing (T/P)	Т	26mm	X			
Tape and Reel (Right Oriented) (TRR)	S	52mm	Y			
Tape and Reel (Left Oriented) (TRL)	L	PANASERT T/B CATHODE UP (PBCU)	U			
FORMING	F	PANASERT T/B CATHODE DOWN (PBCD)	D			





### **Disclaimer**

- Reproducing and modifying information of the document is prohibited without permission from Panjit International Inc..
- Panjit International Inc. reserves the rights to make changes of the content herein the document anytime without notification. Please refer to our website for the latest document.
- Panjit International Inc. disclaims any and all liability arising out of the application or use of any product including damages incidentally and consequentially occurred.
- Panjit International Inc. does not assume any and all implied warranties, including warranties
  of fitness for particular purpose, non-infringement and merchantability.
- Applications shown on the herein document are examples of standard use and operation.
   Customers are responsible in comprehending the suitable use in particular applications.
   Panjit International Inc. makes no representation or warranty that such applications will be suitable for the specified use without further testing or modification.
- The products shown herein are not designed and authorized for equipments requiring high level of reliability or relating to human life and for any applications concerning life-saving or life-sustaining, such as medical instruments, transportation equipment, aerospace machinery et cetera. Customers using or selling these products for use in such applications do so at their own risk and agree to fully indemnify Panjit International Inc. for any damages resulting from such improper use or sale.
- Since Panjit uses lot number as the tracking base, please provide the lot number for tracking when complaining.

### 单击下面可查看定价,库存,交付和生命周期等信息

>>Panjit(强茂)