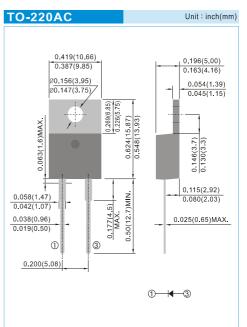




#### **ISOLATION SCHOTTKY BARRIER RECTIFIERS** 20 to 60 Volt CURRENT VOLTAGE 6 Ampere **FEATURES** · Plastic package has Underwriters Laboratory Flammability Classification 94V-O utilizing Flame Retardant Epoxy Molding Compound. · Low power loss, high efficiency. · Low forward voltage, high current capability · High surge capacity. · For use in low voltage, high frequency inverters free wheeling , and polarlity protection applications. · Lead free in compliance with EU RoHS 2011/65/EU directive • Green molding compound as per IEC61249 Std. . (Halogen Free) **MECHANICAL DATA** Case: TO-220AC molded plastic package • Terminals: Lead solderable per MIL-STD-750, Method 2026 · Polarity: As marked. • Weight: 0.067 ounces, 1.89 grams.



#### MAXIMUM RATINGS AND ELECTRICAL CHARACTERISTICS

Ratings at 25°C ambient temperature unless otherwise specified. Single phase, half wave, 60 Hz, resistive or inductive load. For capacitive load, derate current by 20%

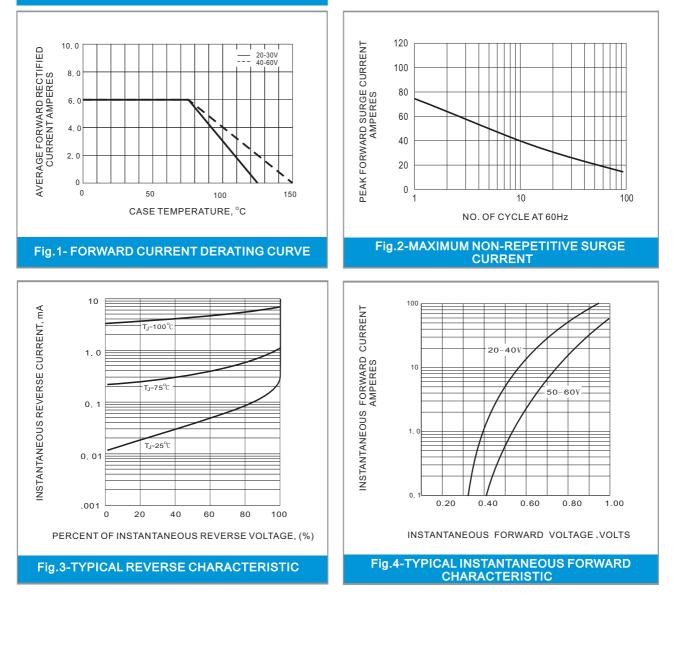
PARAMETER	SYMBOL	SB620	SB630	SB640	SB650	SB660	UNITS
Maximum Recurrent Peak Reverse Voltage	V <sub>rrm</sub>	20	30	40	50	60	V
Maximum RMS Voltage	V <sub>rms</sub>	14	21	28	35	42	V
Maximum DC Blocking Voltage	V <sub>dc</sub>	20	30	40	50	60	V
Maximum Average Forward Current	I <sub>F(AV)</sub>	6					A
Peak Forward Surge Current : 8.3ms single half sine- wave superimposed on rated load	I <sub>fsm</sub>	75					А
Maximum Forward Voltage at 6A	V <sub>F</sub>	0.55 0.7				V	
Maximum DC Reverse Current at Rated DC $T_j=25^{\circ}C$ Blocking Voltage $T_j=100^{\circ}C$	I <sub>R</sub>	0.2 15					mA
Typical Thermal Resistance	$R_{_{ ext{ extbf{ heta}JC}}}$	3					°C / W
Operating Junction Temperature Range	ТJ	-55 to +125 -55 to +150				0	°C
Storage Temperature Range	Тѕтс	-55 to +150					°C

NOTE : Both Bonding and Chip structure are available.

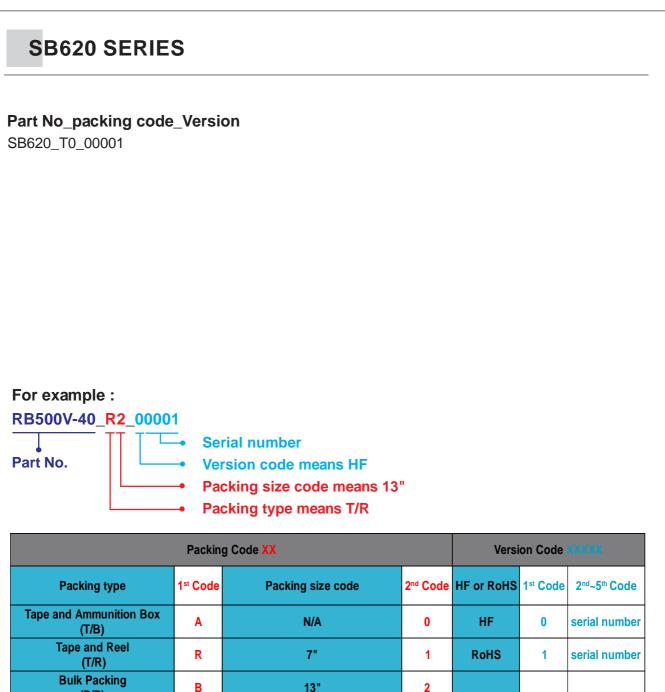


## SB620 SERIES

### RATING AND CHARACTERISTIC CURVES







(B/P) Tube Packing

(T/P) Tape and Reel (Right Oriented)

(TRR) Tape and Reel (Left Oriented)

(TRL)

FORMING

Т

S

L

F

26mm

52mm

PANASERT T/B CATHODE UP

(PBCU) PANASERT T/B CATHODE DOWN

(PBCD)

Х

Y

U

D





# Disclaimer

- Reproducing and modifying information of the document is prohibited without permission from Panjit International Inc..
- Panjit International Inc. reserves the rights to make changes of the content herein the document anytime without notification. Please refer to our website for the latest document.
- Panjit International Inc. disclaims any and all liability arising out of the application or use of any product including damages incidentally and consequentially occurred.
- Panjit International Inc. does not assume any and all implied warranties, including warranties of fitness for particular purpose, non-infringement and merchantability.
- Applications shown on the herein document are examples of standard use and operation. Customers are responsible in comprehending the suitable use in particular applications. Panjit International Inc. makes no representation or warranty that such applications will be suitable for the specified use without further testing or modification.
- The products shown herein are not designed and authorized for equipments requiring high level of reliability or relating to human life and for any applications concerning life-saving or life-sustaining, such as medical instruments, transportation equipment, aerospace machinery et cetera. Customers using or selling these products for use in such applications do so at their own risk and agree to fully indemnify Panjit International Inc. for any damages resulting from such improper use or sale.
- Since Panjit uses lot number as the tracking base, please provide the lot number for tracking when complaining.

单击下面可查看定价,库存,交付和生命周期等信息

>>Panjit(强茂)