

Please be informed that the data shown in this PDF Document is generated from our Online Catalog. Please find the complete data in the user's documentation. Our General Terms of Use for Downloads are valid (http://download.phoenixcontact.com)

Rear panel feed-through, straight long, Screw locking, M23, Number of positions: 5+PE, Type of contact: Male connector, Crimp connection, Axial O-ring, 4xM3, Shielded: Yes, Cable cross section: 9 mm...12 mm



The figure shows the 8-pos. (4+3+PE) product version



## Key commercial data

Packing unit	1 PCE
Weight per Piece (excluding packing)	137.7 GRM
Custom tariff number	85366990
Country of origin	Germany

## Technical data

#### General

Note	Order information Order crimp contacts 6 x Ø 2 mm separately
Type of locking	Screw locking
Coding	Ν
Contact connection method	Crimp connection
Type of contacts	Male connector
Number of positions	6
Contact diameter of power contacts	2 mm
Nominal current per power contact at 25°C	30 A
Contact diameter of signal contacts	2 mm
Nominal current per signal contact at 25°C	30 A
Conductor entry	9 mm 12 mm
Mounting type	4xM3

Ambient temperature	-20 °C 125 °C

12/10/13 Page 1 / 6



## Technical data

#### Ambient conditions

Degree of protection	IP67	
Material		
Housing material	Turned parts: copper zinc alloy (CuZn), die-cast parts: zinc (GD-Zn)	
Insulator material	PA 66	
Gasket and O-ring material	FPM	
Specifications according to DIN EN 61984:2001		
Installation height max.	3000 m	
Nominal / operating voltage of power contacts	630 V	
Rated surge voltage of power contacts	6 kV	
Surge voltage category of power contacts		
Pollution degree of power contacts	3	
Nominal / operating voltage of signal contacts	630 V	
Rated surge voltage of signal contacts	6 kV	
Surge voltage category of signal contacts		
Pollution degree of signal contacts	3	

## Classifications

### eCl@ss

eCl@ss 4.0	272607xx
eCl@ss 4.1	27260701
eCl@ss 5.0	27260701
eCl@ss 5.1	27260701
eCl@ss 6.0	27260708
eCl@ss 7.0	27440312
eCl@ss 8.0	27440312

#### ETIM

ETIM 3.0	EC001121
ETIM 4.0	EC001121
ETIM 5.0	EC002635

## UNSPSC

UNSPSC 6.01	43172015
UNSPSC 7.0901	43201404
UNSPSC 11	43172015
UNSPSC 12.01	43201404

12/10/13 Page 2 / 6



## Classifications

UNSPSC UNSPSC 13.2 43201404 Accessories Accessories Crimp contact Crimp contact - SF-7RP2000 - 1605646 Crimp contact, turned, Single contact, Contact diameter: 2 mm, Crimp range: 0.14 mm<sup>2</sup>...0.25 mm<sup>2</sup> Crimp contact - SF-7PP2000 - 1605634 Crimp contact, turned, Single contact, Contact diameter: 2 mm, Crimp range: 0.25 mm<sup>2</sup>...1 mm<sup>2</sup> Crimp contact - SF-20KP004 - 1607376 Crimp contact, turned, Contact diameter: 2 mm, Crimp range: 0.75 mm<sup>2</sup>...1.5 mm<sup>2</sup>

Crimp contact - SF-7QP2000 - 1605639



Crimp contact, turned, Single contact, Contact diameter: 2 mm, Crimp range: 1 mm<sup>2</sup>...2.5 mm<sup>2</sup>

12/10/13 Page 3 / 6



## Accessories

Crimp contact - SF-7MP2000 - 1605626



Crimp contact, turned, Single contact, Contact diameter: 2 mm, Crimp range: 4 mm<sup>2</sup>...4 mm<sup>2</sup>

#### Mounting material

Color-coding - SF-Z0064 - 1620585



Color-coding, Color: green

Color-coding - SF-Z0065 - 1620586



Color-coding, Color: orange

Color-coding - SF-Z0066 - 1620587



Color-coding, Color: black

Protective cover

Plastic dust protection cap - SF-Z0019 - 1607449



Plastic dust protection cap with IP40 eye for connectors with M23 external thread, RF, SF series

12/10/13 Page 4 / 6



## Accessories

Plastic dust protection cap - RC-Z2059 - 1604225



Plastic dust protection cap for connectors with M23 external thread

Plastic anti-static dust protection cap - RC-Z2469 - 1611797



Plastic dust protection cap, anti-static, for RF, SF series connectors, with M23 external thread

Metal dust protection cap - SC-Z2319 - 1605456



Metal dust protection cap for power plugs with M23 external thread

Metal dust protection cap - SC-Z2320 - 1605457



Metal dust protection cap with steel wire for power plugs with M23 external thread

Drawings

12/10/13 Page 5 / 6



Schematic diagram



Connector pin assignment

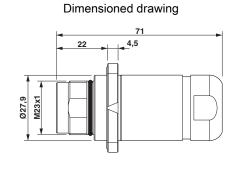
Dimensioned drawing

Flange dimensions

4×M3

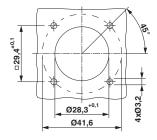
□38 □29,4

¢



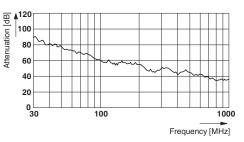
Dimensional drawing

#### Dimensioned drawing



Installation dimensions

Diagram



© Phoenix Contact 2013 - all rights reserved http://www.phoenixcontact.com

12/10/13 Page 6 / 6

>>Phoenix Contact(菲尼克斯)