

Please be informed that the data shown in this PDF Document is generated from our Online Catalog. Please find the complete data in the user's documentation. Our General Terms of Use for Downloads are valid (http://download.phoenixcontact.com)



Sensor/Actuator cable, 3-position, PUR halogen-free, Black-gray RAL 7021, Plug straight M8, on Socket straight M8 and Socket straight M8, Cable length: 0.6 m



Key commercial data

Packing unit	11
Weight per Piece (excluding packing)	40.0 GRM
Custom tariff number	85444290
Country of origin	Germany

Technical data

Dimensions

Length of cable	0.6 m

Ambient conditions

Ambient temperature (operation)	-25 °C 90 °C (Plug / socket)
Degree of protection	IP65
	IP67
	IP68

General

Rated current at 40°C	4 A
Rated voltage	30 V
Number of positions	3
Contact resistance	$\leq 5 \text{ m}\Omega$
Insulation resistance	\geq 100 M Ω
Coding	A - standard
Standards/regulations	M8 connector IEC 61076-2-104
Status display	No

04.11.2013 Page 1 / 8



Technical data

General

Surge voltage category	Ш
Pollution degree	3
Torque	0.2 Nm (M8 knurl)

Material

Inflammability class according to UL 94	НВ
Contact material	CuSn
Contact surface material	Ni/Au
Contact carrier material	TPU GF
Material of grip body	TPU, hardly inflammable, self-extinguishing
Material, knurls	Zinc die-cast, nickel-plated
Sealing material	NBR

Cable

Cable type	PUR halogen-free black	
Cable type (abbreviation)	PUR	
Cable abbreviation	Li9Y11Y-HF	
UL AWM style	20549	
Conductor cross section	3x 0.25 mm ² (signal line)	
AWG signal line	24	
Conductor structure signal line	32x 0.10 mm	
Core diameter including insulation	1.17 mm ±0.02 mm (signal line)	
Thickness, insulation	\geq 0.38 mm (Core insulation)	
	approx. 0.9 mm (Outer cable sheath)	
Wire colors	brown, blue, black	
Overall twist	3 wires, twisted	
Length of twist, overall twist	40 mm	
External sheath, color	Black-gray RAL 7021	
External cable diameter D	4.4 mm ±0.15 mm	
Smallest bending radius, fixed installation	22 mm	
Smallest bending radius, movable installation	44 mm	
Number of bending cycles	400000	
Bending radius	44 mm	
Traversing path	10 m	
Traversing rate	3 m/s	
Acceleration	10 m/s ²	
Cable weight	24 kg/km	
Outer sheath, material	PUR	

04.11.2013 Page 2 / 8



Technical data

Cable

Material conductor insulation	PP
Conductor material	Bare Cu litz wires
Insulation resistance	\geq 100 GΩ*km (at 20 °C)
Conductor resistance	\leq 78 Ω /km (at 20 °C)
Nominal voltage, cable	\leq 300 V
Test voltage, cable	\geq 3000 V
Special properties	Flexible cable conduit capable
	Silicone-free
	Free of substances which would hinder coating with paint or varnish
Flame resistance	in accordance with DIN UL-Style 20549
Halogen-free	in accordance with DIN VDE 0472 part 815
Resistance to oil	in accordance with DIN EN 60811-2-1
Other resistance	hydrolysis and microbe resistant
	Highly resistant to acids, alkaline solutions and solvents
	Resistant to salt water
	partly UV-resistant in accordance with DIN EN ISO 4892-2-A
Ambient temperature (operation)	-40 °C 80 °C (cable, fixed installation)
	-25 °C 80 °C (cable, flexible installation)

Classifications

eCl@ss

eCl@ss 4.0	27060306
eCl@ss 4.1	27060306
eCl@ss 5.0	27061801
eCl@ss 5.1	27061801
eCl@ss 6.0	27061801
eCl@ss 7.0	27061801
eCl@ss 8.0	27061801

ETIM

ETIM 4.0	EC001855
ETIM 5.0	EC001855

UNSPSC

UNSPSC 6.01	31251501
UNSPSC 7.0901	31251501
UNSPSC 11	31251501

04.11.2013 Page 3 / 8



Classifications

UNSPSC

0113F30	
UNSPSC 12.01	31251501
UNSPSC 13.2	31251501
Approvals	
Approvals	
Approvals	
UL Listed / cUL Listed / cULus Listed	
Ex Approvals	
Approvals submitted	
Approval details	
UL Listed	
Nominal current IN	4 A
Nominal voltage UN	30 V

cUL Listed 🐨	
Nominal current IN	4 A
Nominal voltage UN	30 V



Accessories

Accessories

04.11.2013 Page 4 / 8



Accessories

Conductor marking

Insert label - PABA WH/15 - 1013151



Insert label, Strip, white, Unlabeled, Can be labeled with: Plotter, Mounting type: Thread on, Cable diameter: 0.6-50 mm, Lettering field: 15 x 4 mm

Insert label - PABA YE/15 - 1013698



Insert label, Strip, yellow, Unlabeled, Can be labeled with: Plotter, Mounting type: Thread on, Cable diameter: 0.6-50 mm, Lettering field: 15 x 4 mm

Insert label - PABA RD/15 - 1013944



Insert label, Strip, red, Unlabeled, Can be labeled with: Plotter, Mounting type: Thread on, Cable diameter: 0.6-50 mm, Lettering field: 15 x 4 mm

Labeled conductor marker

Cable marker - PABA WH/15 CUS - 0824444



Cable marker, Can be ordered: Strip, white, Labeled according to customer specifications, Mounting type: Thread on, Cable diameter: 0.6-50 mm, Lettering field: 15 x 4 mm

Cable marker - PABA YE/15 CUS - 0824447



Cable marker, Can be ordered: Strip, yellow, Labeled according to customer specifications, Mounting type: Thread on, Cable diameter: 0.6-50 mm, Lettering field: 15 x 4 mm

04.11.2013 Page 5 / 8



Accessories

Cable marker - PABA RD/15 CUS - 0824442



Cable marker, Can be ordered: Strip, red, Labeled according to customer specifications, Mounting type: Thread on, Cable diameter: 0.6-50 mm, Lettering field: 15 x 4 mm

Cable marker - PABA BU/15 CUS - 0824441



Cable marker, Can be ordered: Strip, blue, Labeled according to customer specifications, Mounting type: Thread on, Cable diameter: 0.6-50 mm, Lettering field: 15 x 4 mm

Protective cap

Screw plug - PROT-M8 - 1682540



An M8 screw plug for the unoccupied M8 sockets of the sensor/actuator cable, boxes and flush-type connectors

Screwdriver tools

Tool - SAC BIT M8-D10 - 1208461



Nut for assembling sensor/actuator cables with M8 connector and for M8 connectors with QUICKON fast connection technology, for 4 mm hexagonal drive

Torque tool

04.11.2013 Page 6 / 8



Accessories

Torque screwdriver - TSD 02 SAC - 1208487



Torque screwdriver, with preset torque of 0.2 Nm and 4 mm hexagonal drive for M8 connectors

Drawings

Schematic diagram



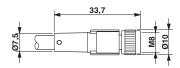
Pin assignment M8 plug, 4-pos., view male side

Cable cross section



PUR halogen-free black [PUR]

Dimensioned drawing



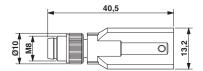
Socket M8 x 1, straight

Schematic diagram

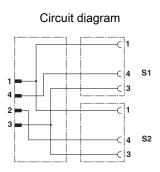


Pin assignment M8 socket, 3-pos., view female side

Dimensioned drawing



Plug M8 x 1, Y-distributor

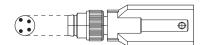


Contact assignment of the M8 plugs and the M12 sockets

04.11.2013 Page 7 / 8



Schematic diagram



Alignment of the connector pin assignment

© Phoenix Contact 2013 - all rights reserved http://www.phoenixcontact.com

04.11.2013 Page 8 / 8

>>Phoenix Contact(菲尼克斯)