

Please be informed that the data shown in this PDF Document is generated from our Online Catalog. Please find the complete data in the user's documentation. Our General Terms of Use for Downloads are valid (http://phoenixcontact.com/download)

Sensor/Actuator cable, 4-position, PVC, Black RAL 9005, Plug angled M8, on free cable end, Cable length: 5 m



Product Features

Easy and safe: 100% electrically tested plug-in components



Key commercial data

Packing unit	1 pc
Custom tariff number	85444290
Country of origin	Germany

Technical data

Dimensions

	Length of cable	5 m
--	-----------------	-----

Ambient conditions

Ambient temperature (operation)	-25 °C 90 °C (Plug / socket)
Degree of protection	IP65
	IP67
	IP68

General

Rated current at 40°C	4 A
Rated voltage	30 V
Number of positions	4
Contact resistance	$\leq 5 \text{ m}\Omega$
Insulation resistance	\geq 100 MΩ
Coding	A - standard

05/14/2015 Page 1 / 4



Technical data

Flame resistance

General

Standards/regulations	M8 connector IEC 61076-2-104
Status display	No
Protective circuit/component	Unwired
Surge voltage category	11
Pollution degree	3
Insertion/withdrawal cycles	≥ 100
Material	
Inflammability class according to UL 94	НВ
Contact material	CuSn
Contact surface material	Ni/Au
Contact carrier material	TPU GF
Material of grip body	TPU, hardly inflammable, self-extinguishing
Material, knurls	Zinc die-cast, nickel-plated
Cable	
Cable type	PVC black
Cable type (abbreviation)	PVC
Cable abbreviation	LiYY
Conductor cross section	4x 0.25 mm² (signal line)
AWG signal line	24
Conductor structure signal line	14x 0.15 mm
Core diameter including insulation	1.17 mm ±0.05 mm
Thickness, insulation	≥ 0.23 mm (Core insulation)
	\geq 0.76 mm (Outer cable sheath)
Wire colors	brown, white, blue, black
Overall twist	4 wires, twisted
External sheath, color	Black RAL 9005
External cable diameter D	4.4 mm ±0.15 mm
Cable weight	33 kg/km
Outer sheath, material	PVC
Material conductor insulation	PVC
Conductor material	Bare Cu litz wires
Insulation resistance	\geq 100 MΩ*km (at 20 °C)
Conductor resistance	max. 79 Ω/km (at 20 °C)
Nominal voltage, cable	≤ 300 V
Test voltage, cable	≥ 3000 V

As per UL-Style 2464



Classifications

eCl@ss

eCl@ss 5.1	27061801	
eCl@ss 6.0	27061801	
ETIM		
ETIM 5.0	EC001855	
Approvals		
Approvals		
Approvals		
UL Listed / cUL Listed / cULus Listed		
Ex Approvals		
Approvals submitted		
Approval details		
UL Listed		
Nominal current IN	4 A	
Nominal voltage UN	125 V	
cUL Listed		
Nominal current IN	4 A	
Nominal voltage UN	125 V	
cULus Listed		

05/14/2015 Page 3 / 4



Drawings

Schematic diagram



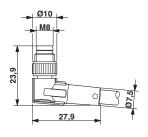
Pin assignment M8 plug, 4-pos., view male side

Cable cross section




PVC black [PVC]

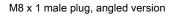
Dimensional drawing



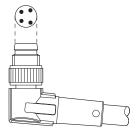
Circuit diagram



Contact assignment of the M8 plug



Schematic diagram



Layout of connector pin assignments

Phoenix Contact 2015 © - all rights reserved http://www.phoenixcontact.com >>Phoenix Contact(菲尼克斯)