

# Device connector, front mounting - ST-17P1N8AWK00S - 1619202

Please be informed that the data shown in this PDF Document is generated from our Online Catalog. Please find the complete data in the user's documentation. Our General Terms of Use for Downloads are valid (http://phoenixcontact.com/download)



Device connector, front mounting, straight, SPEEDCON locking, M17, Number of positions: 17, Type of contact: Male connector, Crimp connection, Axial O-ring, 4x Ø3.2, shielded: yes, Flange dimensions: 25.75 mm x 25.75 mm

The figure shows the 8-pos. product version

#### Product Features

- Ideal for compact devices
- Consistent EMC protection for reliable connection solutions in the industrial environment
- Crimping connection: vibration- and temperature-resistant assembly



## Key Commercial Data

Packing unit	1 pc
Custom tariff number	85366990
Country of origin	Germany

## Technical data

#### General

Note	Order information: Order crimp contacts Ø 0.6 mm separately
Type of locking	SPEEDCON locking
Direction of rotation of contact chamber numbering	Standard
Coding	Ν
Contact connection method	Crimp connection
Type of contacts	Male connector
Number of positions	17
Nominal current per power contact at 25°C	3.6 A
Pg housing screw connection	none
Mounting type	4x Ø3.2

#### Ambient conditions

05/18/2016 Page 1 / 4



# Device connector, front mounting - ST-17P1N8AWK00S - 1619202

## Technical data

#### Ambient conditions

Ambient temperature	-40 °C 125 °C
Degree of protection	IP67
Specifications according to DIN EN 61984:2001	
Installation height max.	3000 m
Nominal / operating voltage of power contacts	60 V
Rated surge voltage of power contacts	1.5 kV
Overvoltage category of power contacts	Ш
Degree of pollution of power contacts	3

# Classifications

### eCl@ss

eCl@ss 4.0	272607xx
eCl@ss 4.1	27260701
eCl@ss 5.0	27143424
eCl@ss 5.1	27143424
eCl@ss 6.0	27143424
eCl@ss 7.0	27440209
eCl@ss 8.0	27440103
eCl@ss 9.0	27440102

## ETIM

ETIM 3.0	EC001121
ETIM 4.0	EC002635
ETIM 5.0	EC002061

### UNSPSC

UNSPSC 6.01	43172015
UNSPSC 7.0901	43201404
UNSPSC 11	43172015
UNSPSC 12.01	43201404
UNSPSC 13.2	43201404

# Approvals

### Approvals



٦

# Device connector, front mounting - ST-17P1N8AWK00S - 1619202

# Approvals

Approvals

UL Recognized / cUL Recognized / EAC / cULus Recognized

#### Ex Approvals

Approvals submitted

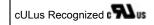
## Approval details

Γ

mm²/AWG/kcmil	0.14-0.6
Nominal current IN	1 A
Nominal voltage UN	60 V

mm²/AWG/kcmil	0.14-0.6
Nominal current IN	1 A
Nominal voltage UN	60 V

EAC



Drawings

05/18/2016 Page 3 / 4



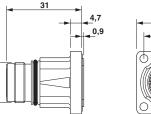
# Device connector, front mounting - ST-17P1N8AWK00S - 1619202

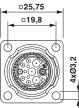
#### Schematic diagram



Connector pin assignment

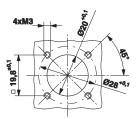
#### Dimensional drawing





Schematic diagram

M17x1,



Installation dimensions

Phoenix Contact 2016 © - all rights reserved http://www.phoenixcontact.com >>Phoenix Contact(菲尼克斯)