ISM 900MHz Helical SMD-Antenna

Ground cleared under antenna, clearance area 6.00 x 11.00 mm. Pulse Part Number: W3112A



Features

- Vertical mount on board
- Compact size WxLxH (2.5 x 8 x 8 mm)
- Low weight (390 mg)
- Lead Free materials
- Fully SMD compatible
 - · Glue needed between antenna and PWB
- Lead free soldering compatible
- Tape and reel packing
- RoHS Compliant Product

Applications

- 900MHz ISM Band Systems Engineering samples available

Electrical specifications @ +25 °C

Note: Electrical characteristics depend on test board (GP) size and antenna positioning on GP and Ground Clearance area size.

ISM 900MHz

Typical performance (testboard size 100 x 40 mm, PWB ground clearance area 6.00 x 11.00 mm)

Frequency Range [MHz]	Max Gain [dBi]	Efficiency [%] / [dB]	Return loss min. [dB]	Impedance $[\Omega]$	Operating Temperature [°C]
902 – 928	0.9 (peak) -0.3 (band edges)	67 / -1.7 (peak) 50 / -3 (band edges)	-10	50	-40 to +85

Takatie 6

90440 Kempele, Finland Tel: +358 207 935 500 Fax: +358 207 935 501 www.pulseeng.com/antennas



ISM 900MHz Helical SMD-Antenna

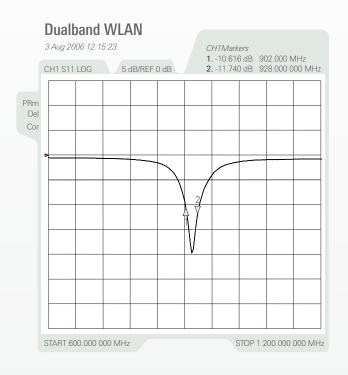
Ground cleared under antenna, clearance area 6.00 x 11.00 mm. Pulse Part Number: W3112A

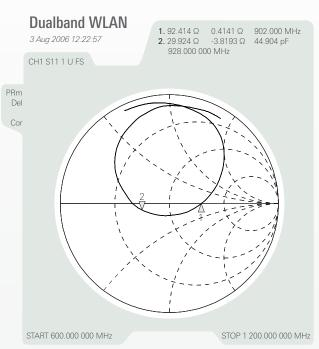
Typical Electrical Characteristics (T=25 °C)

Typical Return Loss S11/ impedance,

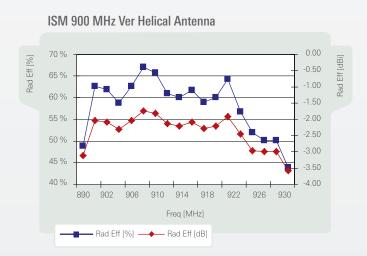
measured on the 100 x 40 mm test board with matching circuit

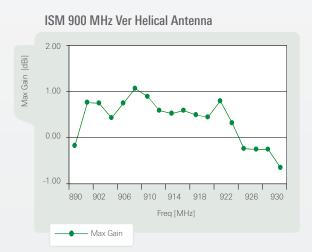






Free space efficiency and maximum gain, PWB ground clearance area 6.00 x 11.00 mm





Pulse Finland Oy

Takatie 6


90440 Kempele, Finland Tel: +358 207 935 500 Fax: +358 207 935 501 www.pulseeng.com/antennas

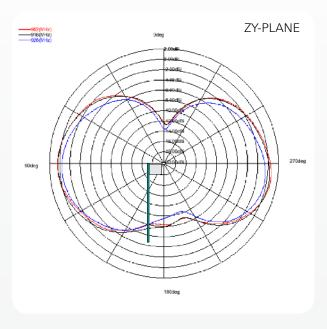


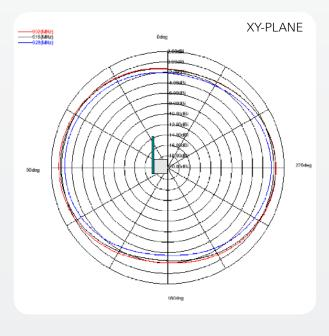
ISM 900MHz Helical SMD-Antenna

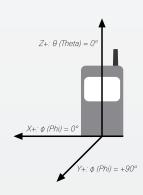
Ground cleared under antenna, clearance area 6.00 x 11.00 mm. Pulse Part Number: W3112A

Typical Free space Radiation Patterns









Pulse Finland Oy

Takatie 6 90440 Kempele, Finland Tel: +358 207 935 500

Fax: +358 207 935 500 www.pulseeng.com/antennas



单击下面可查看定价,库存,交付和生命周期等信息

>>Pulse(普思)