

# WOUVT Series, Over/Undervoltage

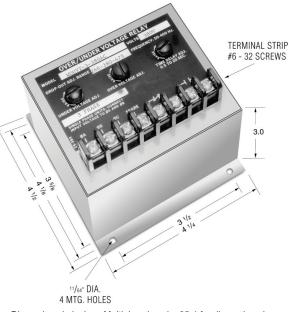
### **Product Facts**

- Function 27/59
- ANSI/IEEE C37.90-1978

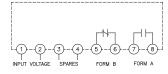
Voltage sensitive relays are available for both AC and DC applications for overvoltage and undervoltage protection. Combination over/undervoltage relays provide band-pass capabilities. AC relays are either single or three-phase type. Three phase relays are designed to sense the average of the three phases. Voltage trip points are screwdriver adjustable, and operation is time-delayed so that momentary voltage transients will not cause nuisance tripping.

### Operation

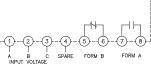
The relay will energize at normal voltage condition. The normally closed contact (Form B) will open and the normally open (Form A) will close. The relay will deenergize after time delay when over or undervoltage condition is reached.



Note: Dimensions in inches. Multiply values by 25.4 for dimensions in mm.









Product Specifications

Nominal Voltage — 120 VAC to 575 VAC

Phase — Single or Three Line Frequency — 50-400 Hz Type of Sensing — Average of all three phases

Undervoltage Trip — 70-100% of nominal voltage, screwdriver adjustable Overvoltage Trip — 100-125% of

nominal voltage, screwdriver adjustable **Drop-out Time Delay** — 0.5 to 20 seconds, screwdriver adjustable

Pick-up to Drop-out Differential — 2% maximum

Output Contacts — One set N.O., One set N.C.

**Contact Ratings** — 5 amp resistive at 120 VAC or 28 VDC

**Operating Temperature Range** —  $-40^{\circ}$ C to  $+70^{\circ}$ C

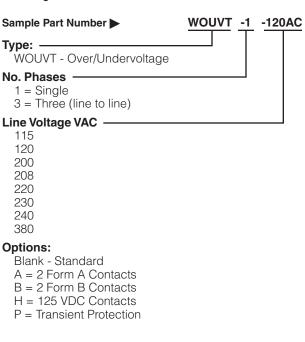
**Power Consumption** — 4 VA maximum

#### Notes:

- Remove black screw for access to the voltage trip and time delay adjustment potentiometer.
- Clockwise rotation of the voltage adjustment potentiometer will raise the voltage trip point.

 Clockwise rotation of the time adjustment potentiometer will increase the drop-out time delay.

## **Ordering Information**



Downloaded From Oneyac.com

**Option "H"** provides for contacts rating of 3 amps @ 125VDC.

**Option "P"** provides additional transient protection which complies with the requirements of ANSI/IEEE C37.90-1978

Consult factory for additional models.

11–16

Catalog 5-1773450-5 Revised 3-13

-5 Dimensions are shown for reference purposes only. Specifications subject to change. Dimensions are in millimeters unless otherwise specified. USA: +1 800 522 6752 Asia Pacific: +86 0 400 820 6015 UK: +44 800 267 666 For additional support numbers please visit www.te.com

单击下面可查看定价,库存,交付和生命周期等信息

>>TE Connectivity(泰科)