

Introducing Corcom SR Series 20A Power Inlet Connectors

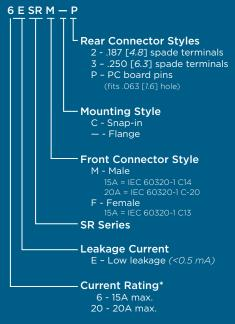
The Corcom SR Series includes a full line of popular AC receptacles. These male and female power line connectors include snap-in and flange mounted models. Now available in 20 Amp versions with flange mount and snap-in configurations. These AC receptacles feature a standard IEC60320-1 inlet for power cords and quick-disconnect terminals for load side connection.



KEY FEATURES

- New 20A Version
- Snap-in and Flange Mounting Options
- Operating Voltage 120/250 VAC
- UL Recognized and CSA Certified for 20A at 125V
- VDE Approved for 16A at 250VAC

ORDERING INFORMATION



STANDARDS AND SPECIFICATIONS



- UL Recognized
- CSA Certified
- VDE Approved

SPECIFICATIONS

| Rated Current | 6ESR Models | 20ESR Models | |
|---------------------|-------------------------------------|--------------|--|
| | 15A Max. | 20A Max. | |
| Temperature Rating: | 65°C for "cold" connections | | |
| Insulator: | Thermoplastic UL 94V-0 flame rating | | |
| Prongs: | Solid brass, nickel plated | | |
| Terminals: | Brass, tin plated | | |

*15A versions are VDE approved at 10A, 250VAC. 20A versions are VDE approved at 16A, 250VAC

PRODUCT OFFERING

| Туре | Male Connector Part No. | Female Connector Part No. | | |
|-------------------------|-------------------------|---------------------------|--|--|
| PC Pins | 6ESRM-P | - | | |
| 15A (max.) Snap-In | 6ESRMC2 | 6ESRFC3 | | |
| 15A (max.) Flange Mount | 6ESRM-3 | 6ESRF-3 | | |
| 20A (max.) Snap-In | 20ESRMC2 | - | | |
| 20A (max.) Flange Mount | 20ESRM-3 | - | | |

CASE DIMENSIONS

| | А | В | С | D | E |
|----------|-------|------------------------|-------|-------|-------|
| Part No. | (max) | +.017 /006 +.43 /15 | (max) | (max) | (max) |
| 6ESRM-P | 1.96 | 1.575 | 1.094 | 1.118 | .807 |
| | 49.8 | 40.0 | 27.8 | 28.39 | 20.5 |
| 6ESRMC2 | 1.182 | - | .885 | - | 1.192 |
| | 30.0 | - | 22.5 | - | 30.3 |
| 6ESRFC3 | 1.39 | - | 1.09 | - | 1.496 |
| | 35.5 | - | 27.8 | - | 38.0 |
| 6ESRM-3 | 1.96 | 1.575 | .885 | 1.19 | 1.275 |
| | 49.8 | 40.0 | 22.5 | 30.23 | 32.4 |
| 6ESRF-3 | 1.953 | 1.575 | 1.133 | - | 1.496 |
| | 49.6 | 40.0 | 28.8 | - | 38.0 |
| 20ESRMC2 | 1.377 | .921 | 1.06 | - | - |
| | 35.0 | 23.4 | 27.0 | - | - |
| 20ESRM-3 | 2.087 | 1.653 | .999 | - | 1.318 |
| | 53.0 | 42.0 | 25.4 | - | 33.5 |



0

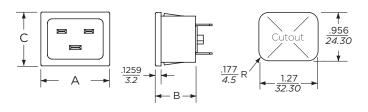
0

0

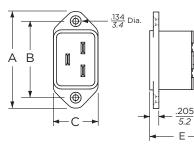
CASE STYLES

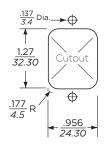
20A Inlets

20ESRMC2



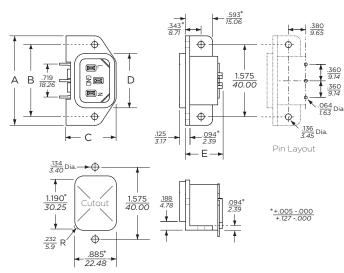
20ESRM-3



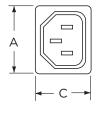


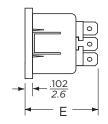
15A Inlets

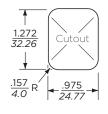
6ESRM-P



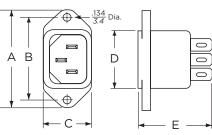
6ESRFC3

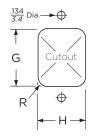




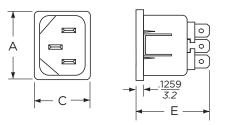


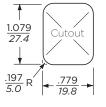
6ESRM-3





6ESRMC2

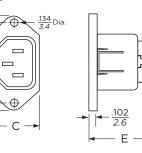




6ESRMC2

ΑB

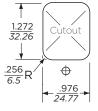
1



0

0 0







FOR MORE INFORMATION

corcom.com

TE Technical Support Center

| Internet: | te.com/help |
|-------------------|-----------------------|
| USA: | +1 (800) 522-6752 |
| Canada: | +1 (905) 475-6222 |
| Mexico | +52 (0) 55-1106-0800 |
| Latin/S. America: | +54 (0) 11-4733-2200 |
| Germany: | +49 (0) 6251-133-1999 |
| UK: | +44 (0) 800-267666 |
| France: | +33 (0) 1-3420-8686 |
| Netherlands: | +31 (0) 73-6246-999 |
| China: | +86 (0) 400-820-6015 |

Part numbers in this brochure are RoHS Compliant*, unless marked otherwise *as defined www.te.com/leadfree

te.com

© 2011 Tyco Electronics Corporation, a TE Connectivity Ltd. company. All Rights Reserved. 8-1773460-7 CIS JG 05/2011 Corcom, TE Connectivity, TE connectivity (logo) and TE (logo) are trademarks. Other logos, product

and/or company names might be trademarks of their respective owners.

While TE has made every reasonable effort to ensure the accuracy of the information in this brochure, TE does not guarantee that it is error-free, nor does TE make any other representation, warranty or guarantee that the information is accurate, correct, reliable or current. TE reserves the right to make any adjustments to the information contained herein at any time withhout notice. TE expressly disclaims all implied warranties regarding the information contained herein, including, but not limited to, any implied warranties of merchantability or fitness for a particular purpose. The dimensions in this catalog are for reference purposes only and are subject to change without notice. Specifications are subject to change without notice. Consult TE for the latest dimensions and design specifications.



单击下面可查看定价,库存,交付和生命周期等信息

>>TE Connectivity(泰科)