

# **Relay Package RT**

- Relay package consisting of RT relay, DIN-rail socket, plastic retaining clip, module and marking tag
- 1 CO with 12 A or 2 CO with 8 A rated load
- Sensitive DC- or AC coil
- Reinforced insulation (protection class II / VDE 0700), safe separation to VDE 0160
- Jumper bars for interconnection
- Further accessories see Accessories RT

### Approvals

Relay: VDE Cert. No. 40007571,	cULus E214025

Socket: VDE Cert. No. 4007571, cULus E135149 Technical data of approved types on request

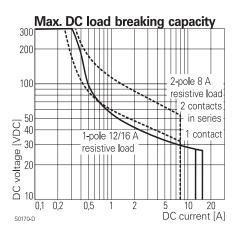
Contac	t data		1-pole	2-p	ole		
Contact	configuration		1 CO	2	CO		
Contact	set		si	ngle contact			
Type of ir	nterruption		micro disconnection				
Rated vo	ltage/max. sv	itching voltag	je AC 2	40/400VAC			
Rated cu	irrent		16 A*)	8	A		
Limiting of	continous curr	rent	16 A*)	8 A, U	8 A, UL: 10 A		
Maximun	n breaking ca	oacity AC	4000 VA	. 200	0 VA		
Limiting r	making capad	city,					
max. 4	4s, df 10%		30 A	15	15 A		
Contact	material		AgNi90/10,	AgNi90/10 gc	old plated		
Rated fre	equency of op	eration					
with/w	ithout load		6	/ 1200 min <sup>-1</sup>			
*) for full loa	ad current (16 A)	the relay termination	als 11-21, 12-22	and 14-24 have	to be bridged		
Contact							
For conta	act ratings see	e datasheet	Interfac	e Power Relay	/ RT		
	il voltage rang	je		041/00			
DC cc				24 VDC			
AC co			24,	115, 230 VAC			
Operative	e range to IEC	;61810		2			
Coil vers	sions, DC co	il					
Coil	Rated	Operate	Release	Coil	Rated co		
code	voltage	voltage	voltage	resistance	power		
	VDC	VDC	VDC	Ω±10%	mW		
LC4	24	16.8	2.4	1440	400		
Coil vers	sions, AC co	il 50 Hz					
Coil	Rated	Operate	Release	Coil	Rated co		
code	voltage	voltage	voltage	resistance	power		
		50 Hz	50 Hz		50 Hz		
	VAC	VAC	VAC	Ω	VA		
D04	04	10.0	26	050.100/	0.70		

R24	24	18.0	3.6	350±10%	0.76	
S15	115	86.3	17.3	8100±15%	0.76	
T30	230	172.5	34.5	32500±15%	0.74	
All figures are given for coil without preenergization, at ambient temperature +23°C.						

Other coil voltages on request.







Insulation	1-pole	2-pole		
Dielectric strength				
coil-contact circuit	5000 V <sub>rms</sub>			
open contact circuit	100	0 V <sub>rms</sub>		
adjacent contact circuits	250	0 V <sub>rms</sub>		
Clearance / creepage				
coil-contact circuit	≥ 10/	'10 mm		
Material group of insulation parts		lla		
Tracking index of relay base	PTI 250 V			
Insulation to IEC 60664-1				
Type of insulation				
coil-contact circuit	reinf	orced		
open contact circuit	micro disconnection			
adjacent cont. circuits	functional			
Rated insulation voltage	250 V			
Pollution degree	3	2		
Rated voltage system	240 V	230/240 V		
Overvoltage category	III			

Datasheets and product specification according to IEC 61810-1 and to be used only together with the 'Definitions' section. Datasheets and product data is subject to the terms of the disclaimer and all chapters of the 'Definitions' section, available at http://relays.te.com/definitions

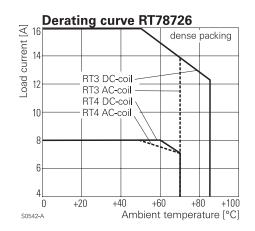
Datasheets, product data, 'Definitions' section, application notes and all specifications are subject to change.

1

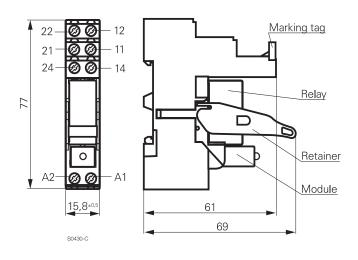


## Relay Package RT (Continued)

Other data	1-pole	2-pole
Mechanical endurance		
DC coil	> 30 x 10 <sup>6</sup>	$> 30 \times 10^{6}$
AC coil	> 10 x 10 <sup>6</sup>	> 5 x 10 <sup>6</sup>
Material compliance: EU RoHS/ELV, Ch	nina RoHS, REA	ACH, Halogen content
refer to the Pro	oduct Compliar	nce Support Center at
www.te.com/	customersuppo	ort/rohssupportcenter
Ambient temperature range		
DC coil		+85°C
AC coil	-20	+70°C
Processing		
Terminals	SC	rew
Terminal screw torque acc. IEC 6198		5 Nm
max.	0.7	' Nm
Wire cross section		
single wire		.5 mm²
fine wire		.5 mm²
with bootlace crimp (DIN 46228/	1) 2 x 1.	.5 mm²
Insertion cycles	A	(10)
Max. Insertion Force total		00 N
Mounting distance		cking of sockets
Weight	5	4 g
Packaging unit	10	pcs



### Dimensions



2

Datasheets and product specification according to IEC 61810-1 and to be used only together with the 'Definitions' section.

Datasheets and product data is subject to the terms of the disclaimer and all chapters of the 'Definitions' section, available at <a href="http://relays.te.com/definitions">http://relays.te.com/definitions</a>

Datasheets, product data, 'Definitions' section, application notes and all specifications are subject to change.



### Relay Package RT (Continued)

Prod	uct code structure	Typical product code	RT	4S	4	Т30
Туре						
RT	Relay Package RT					
Versio 3S 4S	<b>n</b> Relay set: RT 1-pole CO contacts (1 form C), 16 A, red LED Relay set: RT 2-pole CO contacts (2 form C), 8 A, red LED					
Conta 4 5	<b>ct material</b> AgNi 90/10, CO contact AgNi 90/10 gold plated, CO contact					
Coil LC4 R24 S15 T30	24 VAC 115 VAC					

Other types on request

Product code	Socket	Retainer	Marking tag	Module	Relay	Coil	Part Number
RT3S4LC4	RT78726	RT17017	RT17040	PTML0024	RT314024	24 VDC	4-1415073-1
RT3S4R24				PTML0524	RT314524	24 VAC	5-1415073-1
RT3S4S15				PTML0730	RT314615	115 VAC	5-1415528-1
RT3S4T30				PTML0730	RT314730	230 VAC	6-1415073-1
RT3S5LC4				PTML0024	RT315024	24 VDC	7-1415073-1
RT3S5R24				PTML0524	RT315524	24 VAC	8-1415073-1
RT3S5T30				PTML0730	RT315730	230 VAC	9-1415073-1
RT4S4LC4				PTML0024	RT424024	24 VDC	1-1415073-1
RT4S4R24				PTML0524	RT424524	24 VAC	2-1415073-1
RT4S4S15				PTML0730	RT424615	115 VAC	8-1415532-1
RT4S4T30				PTML0730	RT424730	230 VAC	3-1415073-1
RT4S5LC4				PTML0024	RT425024	24 VDC	1415074-1
RT4S5R24				PTML0524	RT425524	24 VAC	1-1415074-1
RT4S5T30				PTML0730	RT425730	230 VAC	2-1415074-1

3

单击下面可查看定价,库存,交付和生命周期等信息

>>TE Connectivity(泰科)