4 3 2 1 1

REVISIONS

LTR DESCRIPTION DATE

C ECO-07-015293 06/27/2007

1. ALL DIMENSIONS ARE IN <u>INCHES</u> MILIMETERS

2. DIMENSIONS APPEARING IN TABLE ARE AS FOLLOWS:

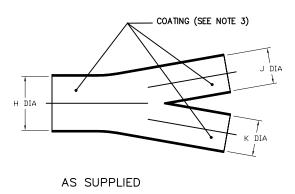
a — AS SUPPLIED

NOTES:

b - AFTER UNRESTRICTED RECOVERY

3. COATING IS OPTIONAL. AS SUPPLIED DIMENSIONS APPEARING IN TABLE ARE FOR UNCOATED PARTS. WHEN COATING IS ADDED, ENTRY DIAMETERS WILL BE REDUCED BY .06 MAX.

 $\stackrel{\textstyle \wedge}{\wedge}$ wall thickness will not be measured in transition area.



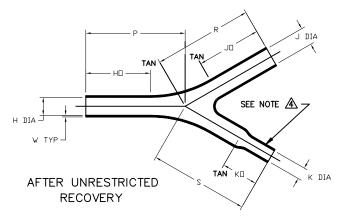



TABLE OF DIMENSIONS										
PART NUMBER	Н		J		к		P, R & S	ко	HO & JO	w
	Min	Max	Min	Max	Min	Max	Nom	±20%	±15%	Nom
	a	ь	a	ь	a	ь	b	b	ь	ь
382C312	1.20 [30,5]	.45 [11,4]	<u>.90</u> [22,9]	<u>.45</u> [11,4]	<u>.60</u> [15,2]	. <u>30</u> [7,6]	<u>2.48</u> [63,0]	<u>.75</u> [19,0]	1 <u>.62</u> [41,1]	. <u>04</u> [1,0]

CUSTOMER DRAWING

REVISED UNLESS OTHERWISE SPECIFIED DIMENSIONS ARE INCHES. METRIC DIMENSIONS ARE IN BRACKETS. ***** Tyco Electronics UNGUYEN 06/27/2007 305 Constitution Dr N/A DECIMAL TOLERANCES TITLE [0.13 mm] [0.25 mm] [0.50 mm] .XXX ± 0.005 SLIMLINE TRANSITION, Y .XX ± 0.01 .X ± 0.1 THIRD ANGLE ANGLE TOLERANCE SIZE CODE IDENT. NO. DWG. NO. .X ± 1 DEG. 382C312 06090 DO NOT SCALE THIS DRAWING SHEET 1 OF 2 © 2004 - 2007 Tyco Electronics Corporation. All rights reserved. 2

If this document is printed it becomes uncontrolled. Check for the latest revision

٦ ٦



单击下面可查看定价,库存,交付和生命周期等信息

>>TE Connectivity(泰科)