





Features

- Robust 1- and 2-pole contactors.
- Shunt available on 1-pole models.
- · Convenient mounting plate.

Contact Data @ 25°C

Arrangements: 1 Form X (SPST-NO-DM) with or without shunt and

2 Form X (DPST-NO-DM). Maximum Ratings: See Contact Ratings Table.

Material: Silver Cadmium Oxide.

Coil Data @ 25°C

Voltage: 24 - 277 VAC, 50/60 Hz. See Coil Data Table below.

(480 & 575VAC coils available upon request.)

Insulation Class: UL Class B (130°C).

Duty Cycle: Continuous.

Model 96 - 3100 series

Definite Purpose Contactor 1- or 2-pole, 20-40 FLA AC Coil

c**Al**us File E75492

(€ S File EN60947-4-1:2010; EN60947-1:2007

File LR49598

Users should thoroughly review the technical data before selecting a product part number. It is recommended that users also seek out the pertinent approvals files of the agencies/laboratories and review them to ensure the product meets the requirements for a given application.

Environmental Data

Temperature Range: Storage and Operating: -40°C - +65°C.

Flammability: UL 94-HB housing

Mechanical Data

Contact Termination:

20, 25, 30 FLA Models

Type: #10-32 Screw with quad 0.250" (6.35 mm) quick connects. Wire Size: 16-8 AWG (Stranding must be split for 8 AWG wire.)

Tightening Torque: 25 in.-lbs.

NOTE: Contactors with terminals of two-piece design are shipped with terminal screws left "up" to facilitate customer wiring. The customer must tighten the screws to the specified torque to achieve a good electrical connection.

40 FLA Models

Type: Box Lug with dual 0.250" (6.35 mm) quick connects.

Wire Size: 14-4 Cu/Al AWG Tightening Torque: 40 in.-lbs.

Coil Termination: Dual 0.250" (6.35 mm) quick connects.

Arc Cover: Optional on 20-30 FLA models, standard on 40 FLA models.

Weight: One Pole Types: 8 oz. (227 g) approximately. Two Pole Types: 9.6 oz. (273 g) approximately

Contact Ratings

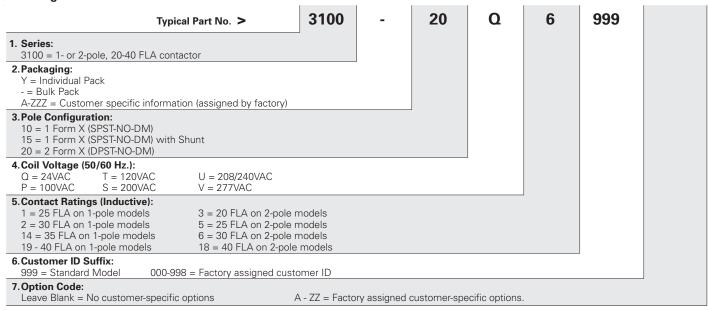
Full Load Amps	Number of Poles	Line Voltage	Locked Rotor Amps	Resistive	Maximum Horsepower	
				Amps Rating	Voltage	Single Phase
		240/277	120	30	120	2
20	2	480	100	30	240	3
		600	80	30		
25	1	240/277	150	30	120	1
		480	50	30	240	2
		600	40	30		
25		240/277	150	35	120	2
	2	480	125	35	240	3
		600	100	35		
30	1	240/277	150	40	120	1
		480	75	40	240	2
		600	50	40		
30	2	240/277	150	40	120	2
		480	125	40	240	3
		600	100	40		
40		240/277	240	50	120	2
	1	480	200	50	240	3
		600	160	50		
40		240/277	240	50	120	2
	2	480	200	50	240	3
		600	160	50		

Coil Data

oon buttu													
	1-Pole Models				2-Pole Models								
Nominal Coil Voltage	24	120	208/240	277	24	120	208/240	277					
Maximum Pickup Volts	18	88	177	221	18	88	177	221					
Drop-Out Volts Range	6 - 15	20 - 70	40 - 140	50 - 165	6 - 15	20 - 70	40 - 140	50 - 165					
Nominal Inrush VA @ 50 Hz	22.5	22.5	22.5	22.5	37	37	37	37					
Nominal Inrush VA @ 60 Hz	20	20	20	20	35	35	35	35					
Nominal Sealed VA @ 50 Hz	7	7	7	7	8	8	8	8					
Nominal Sealed VA @ 60 Hz	5.25	5.25	5.25	5.25	7	7	7	7					
Nominal DC Resistance - Ohms ± 10%	16.5	440	1850	2250	11	250	1000	1600					



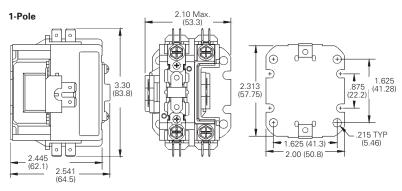
Ordering Information



Standard part numbers listed below are more likely to be available from stock.

3100-20Q6999 3100-20Q18999CL 3100-15T2999 3100-20T6999 3100-20T18999CL 3100-15U2999 3100-20U6999 3100-20U18999CL

Outline Dimensions



Termination Options



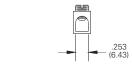
FLA

Phillips, Slotted &

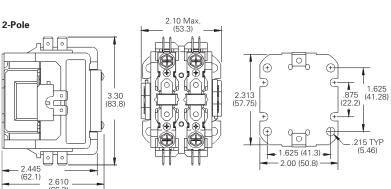
5/16 Hex Head

#12 Washer

Special on 20, 25, 30, 35 on 20, 25, 30, 35 FLA #10-32 Sems Screw #10-32 Combination with Pressure Plate



Standard on 40 FLA Lug accepts 14-4 Cu/Al AWG



ORDERING NOTE: "Standard" terminals need not be specified in the "Ordering Information" chart above. "Special" terminals are offered on a special order basis. Special order items may be subject to extended leadtimes and significant minimum order quantities. Your TE sales engineer must consult with the factory before providing price and availability information regarding items with these options.

单击下面可查看定价,库存,交付和生命周期等信息

>>TE Connectivity(泰科)