

Type SBC (Square Ceramic) Series

Key Features

- Up to 17 Watts
- **Fusible Styles**
- Vertical or Axial
- **■** Non Flammable
- Special Solvent Resistance
- Customer Specials Invited
- Widely Available from Distribution



This range of Power Wirewound Resistors are wound on continuous glass fibre elements or have a ceramic core depending on resistance value. The element is housed in a ceramic case and sealed with an inorganic silica filler. Their construction gives a resistor with high insulation resistance and low surface temperature, capable of withstanding high overload currents. These resistors are ideally suited to a variety of applications within industrial and commercial environments, where performance and reliability are of prime importance. Applications include fan force ovens, cooker hoods, power supplies and triac based speed controls. Custom Design Variants in value and style are welcomed.

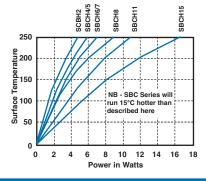
Characteristics - Electrical

Resistance Values:	Series E24 5% E12 10% (see tables for value limits per style)
Resistance Tolerance:	±5% ±10%
Maximum Continuous Voltage:	√P x R
Load Life:	ΔR <±3% 1000 hours at 70°C
Power Rating:	See Surface Temperature Curve (below)

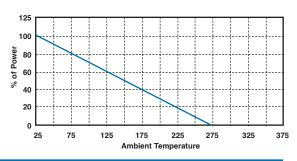
Characteristics - Environmental and Mechanical

Temperature Coefficient of Resistance:	200ppm/°C (400ppm/°C below 18R)
Resistance to Solder Heat:	ΔR < 0.2% (350°C for 2.5 seconds)
Voltage Coefficient of Resistance:	Negligible
Operating Temperature Range:	-55°C to +350°C
Load Stability:	ΔR < 5% (full load at 70°C for 1000 hours)
Long Term Damp Heat:	ΔR < 0.2% (21 days at 40°C for 93% humidity)
Shelf Life:	ΔR < 1.0% (per 12 months)
Insulation Resistance:	> 10000M
Dielectric Strength:	2000V RMS
Lead Material:	Steel - Solder coat
Marking:	Legend mark, Manufacturer name, type, ohmic value and tolerance.

Surface Temperature Rise Curve



Derating Curve





Type SBC (Square Ceramic) Series

Type SBC - SBCH (Axial Power Resistor)

We offer three ceramic profiles for the main wattage sizes. These are for additional heat dissipation and vertical mounting of resistors. The suffix for each style is as follows:-

SBC Standard SBCH 4/5/6/7 SBCH 8/11/15







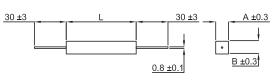
Type SBCHE (For Vertical Mounting)

We offer SBCHE Styles with one lengthened lead for vertical mounting. See additional hardware on last page.



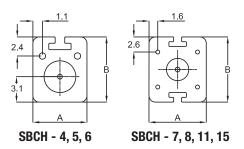
One Lead Length 20mm longer than case length. Supplied with one longer lead wrapped back in flute in ceramic.

Type SBC - (No Flutes in Ceramic)



	Model Power		Ohmic Values		Dim	Dimensions		
	Wodei	Max	Min	Max	Α	В	L	Grams
	SBC-2	4 W	R20	6K8	6.4	6.4	20	2.3
	SBC-4	5 W	R30	10K	6.4	6.4	25	2.9
	SBC-6	7 W	R47	22K	6.4	6.4	38	4.2
	SBC-8	9 W	1R0	8K2	9	9	38	7.4
	SBC-11	11 W	1R0	22K	9	9	50	10.8
	SBC-15	17 W	1R0	22K	9	9	75	15.3

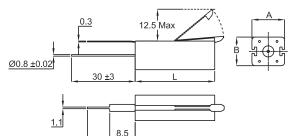
Type SBCH - (Flutes in Ceramic)



Model		Power	Ohmic Values		Dimensions			Weight	
IVI	wodei	Max	Min	Max	Α	В	L	Grams	
	SBCH-4	4 W	R20	6K8	7	8	20	2.2	
	SBCH-5	5 W	R30	10K	7	8	25	3.5	
	SBCH-6	7 W	R47	22K	7	8	38	5.0	
	SBCH-7	7 W	R33	10K	9	10	25	6.0	
	SBCH-8	9 W	1R0	8K2	9	10	38	8.0	
	SBCH-11	11 W	1R0	22K	9	10	50	10.0	
	SBCH-15	17 W	1R0	22K	9	10	75	15.0	

L = Length of Ceramic Section

Type SBCLF - (Externally Fused Style)



Model	Power	Ohmic	Values	Dimensions		
Wodei	Max	Min	Max	Α	В	L
SBCLF-4	4 W	2R2	2K2	10	9	25
SBCLF-5	5.5 W	2R2	5K6	10	9	38
SBCLF-7	7 W	3R3	8K2	10	9	50
SBCLF-10	10 W	4R7	12K	10	9	75
0 11 ((. 0 5 6					

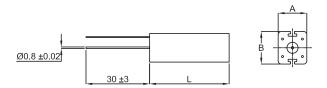
Solder for fuse is SnPb 60:40

15



Type SBC (Square Ceramic) Series

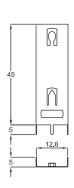
Type SBCV - (Vertical Mount Style)



Model	Power	Ohmic	Di	Dimensions		
Model	Max	Min	Max	Α	В	L
SBCV-6	7 W	R47	22K	9	10	25
SBCV-8	9 W	1R0	8K2	9	10	38
SBCV-11	11 W	1R0	22K	9	10	50
SBCV-15	17 W	1R0	22K	9	10	75

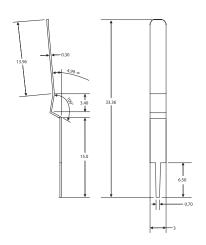
Lead drawn through hole in ceramic

Accessories



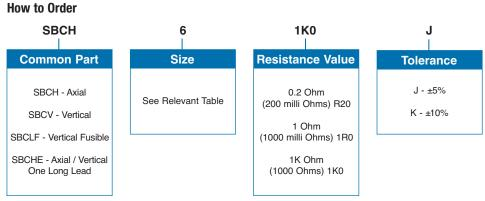
This device is used with models SBCV.

Order LC1 Support.



These can be used with SBCH/SBCV models.

Order BCV Support Pillar.



N.B. All resistors are supplied with arklone proof seal

TE Connectivity, TE connectivity (logo) and TE (logo) are trademarks.

Other logos, product and Company names mentioned herein may be trademarks of their respective owners.

单击下面可查看定价,库存,交付和生命周期等信息

>>TE Connectivity(泰科)