

Force Guided Relay SR4 D/M

- 4 pole relay with force guided contacts according to EN EN61810-3 (formerly EN50205)
- **■** Compact design and space efficient

Typical applications

Emergency shut-off, press control, machine control, elevator and escalator control, safety relays



E0244-C









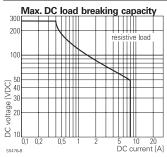
| Α | V | p | p | r | 0 | ۷ | a | l | S |
|---|---|---|---|---|---|---|---|---|---|
| | | | | | | | | | |

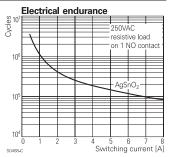
VDE Cert. No. 40005334, UL E214025, TUV 968/EL 230, CCC 2019010303217075

Technical data of approved types on request

| Contact Data | | | | |
|--|-------------------------------|--|--|--|
| Contact arrangement | 3 form A + 1 form B contacts | | | |
| | 3 NO + 1 NC | | | |
| | 2 form A + 2 form B contacts | | | |
| | 2 NO + 2 NC | | | |
| Rated voltage | 250VAC | | | |
| Max. switching voltage | 400VAC | | | |
| Rated current | 8A | | | |
| Contact material | AgSnO ₂ | | | |
| Contact style | single contact, force guided | | | |
| | type A according to EN61810-3 | | | |
| | (formerly EN50205) | | | |
| Min. recommended contact load | 5V/10mA | | | |
| Initial contact resistance | ≤100mΩ at 1A, 24VDC | | | |
| | ≤20Ω at 10mA, 5VDC | | | |
| Frequency of operation, with/without load 6/150min ⁻¹ | | | | |

Contact ratings IEC60947-5-1, AC15-3A on 1 form A (NO) contact DC13-3A





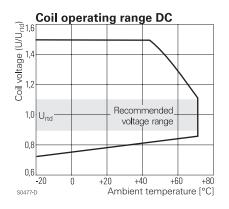
10x10⁶ operations Mechanical endurance

Coil data 5 to 110VDC Coil voltage range

| Coil vers | sions, DC-co | il | | | |
|-----------|--------------|---------|---------|------------|------------|
| Coil | Rated | Operate | Release | Coil | Rated coil |
| code | voltage | voltage | voltage | resistance | power |
| | VDC | VDC | VDC | Ω±10% | mW |
| 005 | 5 | 3.8 | 0.5 | 31 | 806 |
| 006 | 6 | 4.5 | 0.6 | 45 | 800 |
| 009 | 9 | 6.8 | 0.9 | 101 | 802 |
| 012 | 12 | 9.0 | 1.2 | 180 | 800 |
| 015 | 15 | 11.3 | 1.5 | 281 | 801 |

| coae | voitage | voitage | voitage | resistance | power |
|------|---------|---------|---------|------------|-------|
| | VDC | VDC | VDC | Ω±10% | mW |
| 005 | 5 | 3.8 | 0.5 | 31 | 806 |
| 006 | 6 | 4.5 | 0.6 | 45 | 800 |
| 009 | 9 | 6.8 | 0.9 | 101 | 802 |
| 012 | 12 | 9.0 | 1.2 | 180 | 800 |
| 015 | 15 | 11.3 | 1.5 | 281 | 801 |
| 018 | 18 | 13.5 | 1.8 | 405 | 800 |
| 021 | 21 | 16.0 | 2.1 | 551 | 800 |
| 024 | 24 | 18.0 | 2.4 | 720 | 800 |
| 036 | 36 | 27.0 | 3.6 | 1620 | 800 |
| 040 | 40 | 30.0 | 4.0 | 2000 | 800 |
| 048 | 48 | 36.0 | 4.8 | 2880 | 800 |
| 060 | 60 | 45.0 | 6.0 | 4500 | 800 |
| 085 | 85 | 63.8 | 8.5 | 9031 | 800 |
| 110 | 110 | 83.0 | 11.0 | 15125 | 800 |

All figures are given for coil without pre-energization, at ambient temperature +23°C.



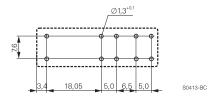


Force Guided Relay SR4 D/M (Continued)

Insulation Data Initial dielectric strength 1500Vrms between open contacts between contact and coil 4000Vrms between adjacent contacts 2500Vrms Clearance/creepage between open contacts microdisconnection between contact and coil ≥10/10mm between adjacent contacts ≥3/3.5mm Insulation to EN 50178, type of insulation reinforced between contact and coil between adjacent contacts basic

PCB layout / terminal assignment

Bottom view on solder pins

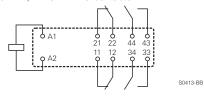


Other Data

Material compliance: EU RoHS/ELV, China RoHS, REACH, Halogen content refer to the Product Compliance Support Center at www.te.com/customersupport/rohssupportcenter
Ambient temperature -25 to 70°C

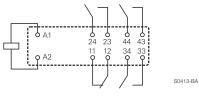
| | www.te.com/customersupport/forissupportcenter |
|---------------------------|---|
| Ambient temperature | -25 to 70°C |
| Category of environmenta | al Protection |
| IEC 61 810 | RTIII |
| Weight | 30g |
| Resistance to soldering h | eat THT |
| IEC 60068-2-20 | 260°C/5s |
| Packaging/unit | tube/10 pcs. |
| | |

2 form A + 2 form B, 2 NO + 2 NC contacts

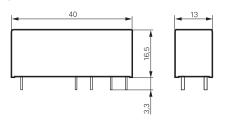


For more detailed information see product specification 2158002


3 form A + 1 form B, 3 NO + 1 NC contacts



Dimensions



S0412-BH



Other types on request



Force Guided Relay SR4 D/M (Continued)

| Product code | Туре | Contact arrangement | Contact material | Coil | Part number |
|--------------|-----------------------|----------------------|--------------------|--------|-------------|
| SR4D4005 | 4 pole | 2 form A + 2 form B, | AgSnO ₂ | 5VDC | 7-1415054-1 |
| SR4D4006 | relay with | 2 NO + 2 NC | | 6VDC | 8-1415054-1 |
| SR4D4009 | force guided contacts | contacts | | 9VDC | 9-1415054-1 |
| SR4D4012 | | | | 12VDC | 1415055-1 |
| SR4D4018 | | | | 18VDC | 1-1415055-1 |
| SR4D4021 | | | | 21VDC | 2-1415055-1 |
| SR4D4024 | | | | 24VDC | 3-1415055-1 |
| SR4D4036 | | | | 36VDC | 4-1415055-1 |
| SR4D4040 | | | | 40VDC | 5-1415055-1 |
| SR4D4048 | | | | 48VDC | 6-1415055-1 |
| SR4D4060 | | | | 60VDC | 7-1415055-1 |
| SR4D4085 | | | | 85VDC | 8-1415055-1 |
| SR4D4110 | | | | 110VDC | 9-1415055-1 |
| SR4M4005 | | 3 form A + 1 form B, | | 5VDC | 5-1415053-1 |
| SR4M4006 | | 3 NO + 1 NC | | 6VDC | 6-1415053-1 |
| SR4M4009 | | contacts | | 9VDC | 7-1415053-1 |
| SR4M4012 | | | | 12VDC | 8-1415053-1 |
| SR4M4018 | | | | 18VDC | 9-1415053-1 |
| SR4M4021 | | | | 21VDC | 1415054-1 |
| SR4M4024 | | | | 24VDC | 4-1415053-1 |
| SR4M4036 | | | | 36VDC | 1-1415054-1 |
| SR4M4040 | | | | 40VDC | 2-1415054-1 |
| SR4M4048 | | | | 48VDC | 3-1415054-1 |
| SR4M4060 | | | | 60VDC | 4-1415054-1 |
| SR4M4085 | | | | 85VDC | 5-1415054-1 |
| SR4M4110 | | | | 110VDC | 6-1415054-1 |

单击下面可查看定价,库存,交付和生命周期等信息

>>TE Connectivity(泰科)