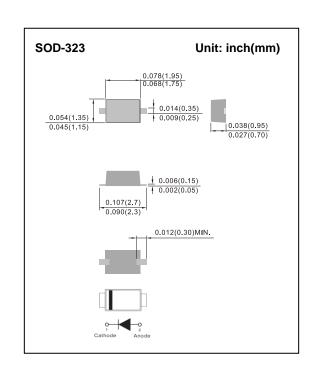


- Terminals: Solder plated, solderable per MIL-STD-750, Method 2026
- Polarity: Color band denotes cathode end
- Approx. Weight: 0.00014 ounces, 0.0041 grams



Maximum Ratings ($T_A=25^{\circ}C$ unless otherwise noted)

PARAMETER		SYMBOL	1N4148WS	1N4448WS	BAV16WS	UNIT
Marking code		-	A2	A3	A6	-
Reverse voltage		Vr	75		V	
Maximum dc blocking voltage		VDC	75			V
Peak reverse voltage		Vrm	100			V
RMS voltage		Vrms	50			V
Maximum average forward current at TA=25°C		IF(AV)	200			mA
Peak forward surge current	0.001ms 10ms 1s	Ігѕм	4 1.5 0.5		А	
Power dissipation derate above 25°C		PD	250			mW
Maximum forward voltage		VF	0.715@1mA 0.855@10mA 1@50mA 1.25@150mA	0.72@5mA 1@100mA	0.715@1mA 0.855@10mA 1@50mA	V
Maximum dc reverse current at rated dc blocking voltage		Ir	0.025@20V 2.5@75V	2.5@75V	1@75V	μΑ
Junction capacitance Measured at 1MHz and applied V _R =0V		Сл	1.5	4	2	pF
Maximum reverse recovery time	(Note 3)	Trr	4	4	6	ns
Typical thermal resistance	(Note 1) (Note 2) (Note 4)	Reja Reja Rejc	500 650 280		°C⁄W	
	(Note 4) (Note 4)	Rejc Rejl	400			
Operating and storage temperature range		TJ, TSTG		-55 to +150		°C

Note : 1. Mounted on a FR4, single-sided copper, with 50 x 15mm PCB.

2. Mounted on a FR4, single-sided copper, with mini pad.

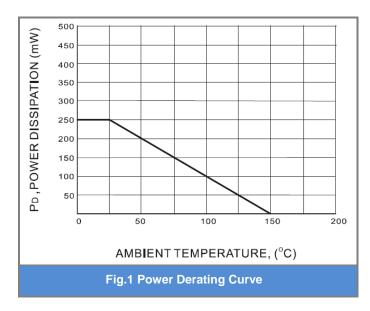
3. From IF=10mA to IR=1mA, VR=6Volts, RL=100 Ω .

4. Mounted on a FR-4 PCB, single-sided copper, mini pad, with 100cm² copper pad area.





TYPICAL CHARACTERISTIC CURVES



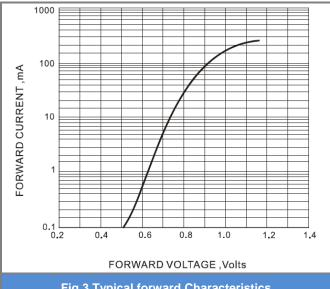
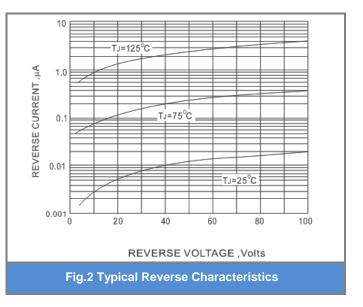


Fig.3 Typical forward Characteristics



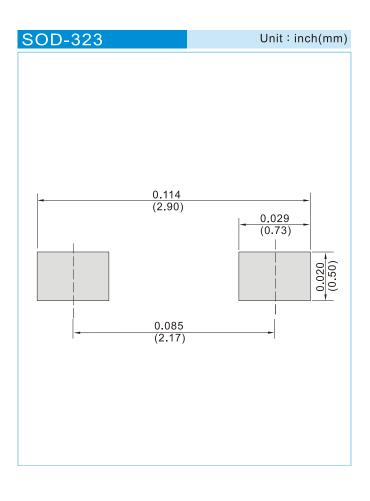




Part No Packing Code Version

Part No Packing Code	Package Type	Packing Type	Marking	Version
1N4148WS_R1_00001	SOD-323	5K pcs / 7" reel	A2	Halogen free
1N4148WS_R2_00001	SOD-323	12K pcs / 13" reel	A2	Halogen free

Mounting Pad Layout





Disclaimer

- Reproducing and modifying information of the document is prohibited without permission from Panjit International Inc..
- Panjit International Inc. reserves the rights to make changes of the content herein the document anytime without notification. Please refer to our website for the latest document.
- Panjit International Inc. disclaims any and all liability arising out of the application or use of any product including damages incidentally and consequentially occurred.
- Panjit International Inc. does not assume any and all implied warranties, including warranties of fitness for particular purpose, noninfringement and merchantability.
- Applications shown on the herein document are examples of standard use and operation. Customers are responsible in comprehending the suitable use in particular applications. Panjit International Inc. makes no representation or warranty that such applications will be suitable for the specified use without further testing or modification.
- The products shown herein are not designed and authorized for equipments requiring high level of reliability or relating to human life and for any applications concerning life-saving or life-sustaining, such as medical instruments, transportation equipment, aerospace machinery et cetera. Customers using or selling these products for use in such applications do so at their own risk and agree to fully indemnify Panjit International Inc. for any damages resulting from such improper use or sale.
- Since Panjit uses lot number as the tracking base, please provide the lot number for tracking when complaining.



单击下面可查看定价,库存,交付和生命周期等信息

>>Panjit(强茂)