

文件编号HXA-L34-01(01)发行日期2015年12月8日

# 承认规格书

种类:功率电感

系列号: <u>HCDH2D18N-Series</u>

客户料号:

李	客户承认栏
承认日期	年 月 日

(贵司承认后请签署一份返回华信安电子,谢谢!)

# 厦门华信安电子科技有限公司技术质量部

承 认	确认	作成
龙梅	梁峰	王亮

TEL: 0592-6301603 FAX: 0592-5205265 Http: www.xmisnd.com

# Power Inductor

**HCDH2D18N-SERIES** 

	ECN HISTORY LIST					
REV	DATE	DESCRIPTION	APPROVED	CHECKED	DRAWN	
1.0	15/12/08	新 發 行	龙梅	梁峰	王亮	
備						
註						

www.xmisnd.com

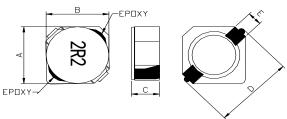
## **Power Inductor**

**HCDH2D18N-SERIES** 

### 1. Features

- 1. This specification applies Low Profile Power Inductors.
- 2. 100% Lead(Pb) & Halogen-Free and RoHS compliant.

### 2. Dimension

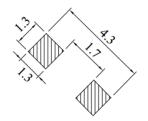


				~		
Series	A(mm)	B(mm)	C(mm)	D(mm)	E(mm)	F(mm)

# Halogen Halogen-free



#### **Recommendend Land pattern**



H(mm)	l(mm)	K(mm)
4.3 TYP	1.7 TYP	1.3 TYP

## 3. Part Numbering

HCDH 2D18 N - 1R0 Y
A B C D E

HCDH2D18N 3.0±0.2 3.0±0.2 2.1MAX 4.5REF

A: Series

B: Dimension

C: Control S/N

D: Inductance 1R0=1.0uH

E: Inductance Tolerance  $M=\pm 20\%$ ;  $Y=\pm 30\%$ 

## 4. Specification

ISND Part Number	Inductance (uH)	Tolerance (%)	Test Frequency (Hz)	DCR (Ω) Max	l sat (A)	I rms (A)
HCDH2D18N -1R0Y	1.0	±30%	0.25V100K	0.038	1.23	1.03
HCDH2D18N -2R2Y	2.2	±30%	0.25V100K	0.063	0.81	0.62
HCDH2D18N -3R3Y	3.3	±30%	0.25V100K	0.093	0.68	0.54
HCDH2D18N -4R7Y	4.7	±30%	0.25V100K	0.104	0.57	0.45
HCDH2D18N -6R8Y	6.8	±30%	0.25V100K	0.176	0.47	0.37
HCDH2D18N -100M	10	±20%	0.25V100K	0.198	0.41	0.30
HCDH2D18N -150M	15	±20%	0.25V100K	0.350	0.31	0.25
HCDH2D18N -220M	22	±20%	0.25V100K	0.400	0.25	0.21
HCDH2D18N -470M	47	±20%	0.25V100K	1.540	0.18	0.16

2.1TYP

1.0TYP

Note:

Isat: Based on inductance change  $(\triangle L/L0: \le -35\%)$  @ ambient temp. 25°C`

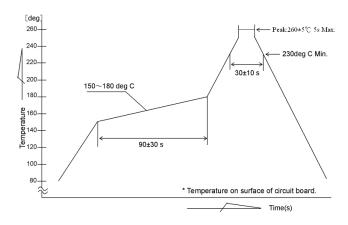
Irms: Based on temperature rise ( $\triangle T$ : 40°C typ.)

# 5. Reliability and Test Condition

Item	Performance	Test Method and Remarks
Operating Temperature	- 40 ~ +125℃.	Including self-generated heat
Storage Temperature	-40 ~ +85℃. -5 to 40℃ for the product with taping.	
Rated current		
Inductance (L)	Within the specified tolerance	LCR Meter: HP 4285A or equivalent, 100kHz, 0.25V
DC Resistance		DC Ohmmeter: HIOKI3227 or equivalent
Temperature characteristics	Inductance change: Within±20%	Measurement of inductance shall be taken at temperature rang within–40°C to +85°C. With reference to inductance value at+20 °C,change rate shall be calculated. Measurement of inductance shall be taken at temperature rang within–40°C to +125°C. With reference to inductance value at+20 °C,change rate shall be calculated.
Resistance to flexure substrate	No damage.	The test samples shall be soldered to the testing board by the reflow.  As illustrated below, apply force in the direction of the arrow indicating until deflection of the test board reaches to 2mm.  Proceed Proceedings of the Proceedings of the Proceedings of the Proceed Proceedings of the Proceedings of
Adhesion of Terminal electrode	Shall not come off PC board.	The test samples shall be soldered to the testing board and by the reflow.  10 N, 5 s  Applied force: 10 N to X and Y directions.  Duration: 5s  Solder cream thickness: 0.15
Resistance to Vibration	Inductance change: Within±10% No abnormality observed in appearance.	The test samples shall be soldered to the test board by the reflow. Then it shall be submitted to below test conditions. Frequency: 10-55Hz Total Amplitude: 1.5mm (May not exceed acceleration 196m/S2) Sweeping Method:10Hz to 55Hz to 10Hz for 1min. Time: 2 hours each in X,Y, and Z Direction. Recovery: At least 2hrs of recovery under the standard condition after the test, followed by the measurement within 48hrs.
Solderability	At least 90% of surface of terminal electrode is covered by new solder.	The test samples shall be dipped in flux, and then immersed in molten solder as shown in below. Flux: methanol solution containing rosin 25% Solder temperature: 245±5°C Time: 5±1.0 sec. Immersion depth: All sides of mounting terminal shall be immersed.

19ND					
Item	Performance		Test Method and R	emarks	
Resistance to soldering		The test sample shall be exposed to reflow oven at 230±5°C for 40 seconds, with peak temperature at 260±5°C for 5 seconds. 2 times.  Test board thickness: 1.0mm Test board material: glass epoxy-resin			
Therested and		reflow. The test samp for specified to sequence.	oles shall be soldered to oles shall be placed at a time by step 1 to step 4 ure cycles shall be repo	specified tempera as shown below	ature in
Thermal shock		Phase	Temperature(℃)	Time(min.)	]
		1	-40±3℃	30±3	1
		2	RoomTemp	Within 3	1
		3	85±2°C	30±3	1
		4	RoomTemp	Within 3	
Damp heat life test  Loading under damp heat life test	Inductance change: Within±10% No abnormality observed in appearance.	Test Method and Remarks The test samples shall be soldered to the test board by the reflow. The test samples shall be placed in thermostatic oven set a specified temperature and humidity as shown in below. Temperature: 60±2°C Humidity: 90~95%RH Time: 500+24/-0 hrs  The test samples shall be soldered to the test board by the reflow.  The test samples shall be placed in thermostatic oven set a specified temperature and humidity and applied the rated current continuously as shown in below. Temperature: 60±2°C			oy the
		Humidity: 90~ Applied currer Time: 500+24	95%RH nt: Rated current	o the test board b	by the
Low temperature life test		After that, the test samples shall be placed at test as shown in below. Temperature:-40±2°C Time:500+24/-0 hrs			ditions
Loading at high temperature life test		The test samples shall be soldered to the test board reflow. Temperature: 85±2°C. Applied current: Rated current Time: 500+24/-0 hrs.			by the

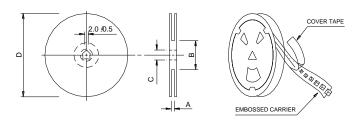
# 6. Soldering



## www.xmisnd.com

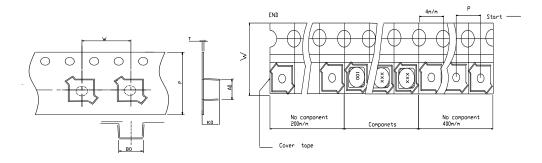
## 7. Packaging Information

#### (1) Reel Dimension



Туре	A(mm)	B(mm)	C(mm)	D(mm)
HCDH2D18N	12.4±0.2	60±4.0	13.2±0.2	179±2.0

#### (2) Tape Dimension



T	ype	Ao(mm)	Bo(mm)	Ko(mm)	P(mm)	W(mm)	t(mm)
HCDI	H2D18N	3.3±0.1	3.3±0.1	2.1±0.1	8.0±0.1	12±0.3	0.35±0.05

### (3) Packaging Quantity

Туре	Chip / Reel
HCDH2D18N	1000

#### **Application Notice**

- · Storage Conditions
  - To maintain the solderability of terminal electrodes:
  - 1. ISND products meet IPC/JEDEC J-STD-020D standard-MSL, level 1.
  - 2. Temperature and humidity conditions: Less than 40  $^{\circ}\mathrm{C}~$  and 60% RH.
  - 3. Recommended products should be used within 12 months form the time of delivery.
  - 4. The packaging material should be kept where no chlorine or sulfur exists in the air.
- · Transportation
- 1. Products should be handled with care to avoid damage or contamination from perspiration and skin oils.
- 2. The use of tweezers or vacuum pick up is strongly recommended for individual components.
- 3. Bulk handling should ensure that abrasion and mechanical shock are minimized.

### www.xmisnd.com

单击下面可查看定价,库存,交付和生命周期等信息

>>ISND(华信安)